

7-05 5 October 2005

# FINAL ASSESSMENT REPORT

## **APPLICATION A533**

# FOOD DERIVED FROM GLUFOSINATE-AMMONIUM-TOLERANT COTTON LINE LL25

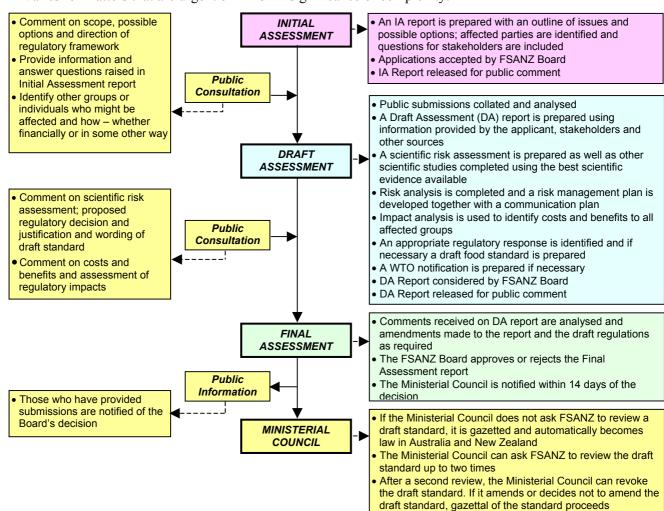
#### FOOD STANDARDS AUSTRALIA NEW ZEALAND (FSANZ)

FSANZ's role is to protect the health and safety of people in Australia and New Zealand through the maintenance of a safe food supply. FSANZ is a partnership between ten Governments: the Australian Government; Australian States and Territories; and New Zealand. It is a statutory authority under Commonwealth law and is an independent, expert body.

FSANZ is responsible for developing, varying and reviewing standards and for developing codes of conduct with industry for food available in Australia and New Zealand covering labelling, composition and contaminants. In Australia, FSANZ also develops food standards for food safety, maximum residue limits, primary production and processing and a range of other functions including the coordination of national food surveillance and recall systems, conducting research and assessing policies about imported food.

The FSANZ Board approves new standards or variations to food standards in accordance with policy guidelines set by the Australia and New Zealand Food Regulation Ministerial Council (Ministerial Council) made up of Australian Government, State and Territory and New Zealand Health Ministers as lead Ministers, with representation from other portfolios. Approved standards are then notified to the Ministerial Council. The Ministerial Council may then request that FSANZ review a proposed or existing standard. If the Ministerial Council does not request that FSANZ review the draft standard, or amends a draft standard, the standard is adopted by reference under the food laws of the Australian Government, States, Territories and New Zealand. The Ministerial Council can, independently of a notification from FSANZ, request that FSANZ review a standard.

The process for amending the *Australia New Zealand Food Standards Code* is prescribed in the *Food Standards Australia New Zealand Act 1991* (FSANZ Act). The diagram below represents the different stages in the process including when periods of public consultation occur. This process varies for matters that are urgent or minor in significance or complexity.



#### **Final Assessment Stage**

FSANZ has now completed two stages of the assessment process and held two rounds of public consultation as part of its assessment of this Application. This Final Assessment Report and its recommendations have been approved by the FSANZ Board and notified to the Ministerial Council.

If the Ministerial Council does not request FSANZ to review the draft amendments to the Code, an amendment to the Code is published in the *Commonwealth Gazette* and the *New Zealand Gazette* and adopted by reference and without amendment under Australian State and Territory food law

In New Zealand, the New Zealand Minister of Health gazettes the food standard under the New Zealand Food Act. Following gazettal, the standard takes effect 28 days later.

#### **Further Information**

Further information on this Application and the assessment process should be addressed to the FSANZ Standards Management Officer at one of the following addresses:

Food Standards Australia New Zealand
PO Box 7186
Canberra BC ACT 2610
AUSTRALIA
Tel (02) 6271 2222
Food Standards Australia New Zealand
PO Box 10559
The Terrace WELLINGTON 6036
NEW ZEALAND
Tel (04) 473 9942

www.foodstandards.gov.nz www.foodstandards.govt.nz

Assessment reports are available for viewing and downloading from the FSANZ website <a href="www.foodstandards.gov.au">www.foodstandards.gov.au</a> or alternatively paper copies of reports can be requested from FSANZ's Information Officer at <a href="mailto:info@foodstandards.gov.au">info@foodstandards.gov.au</a> including other general inquiries and requests for information.

## **CONTENTS**

EXECU	UTIVE SUMMARY AND STATEMENT OF REASONS	5
SAFE	TTY ASSESSMENT	5
	ELLING	
	CT OF REGULATORY OPTIONS	
	SULTATION	
	NZ DECISION	
Stat	TEMENT OF REASONS	6
1. IN	TRODUCTION	7
2. RI	EGULATORY PROBLEM	7
3. Ol	BJECTIVE	7
4. BA	ACKGROUND	8
5. RI	ELEVANT ISSUES	8
5.1	SAFETY ASSESSMENT OF FOOD FROM COTTON LINE LL25	8
5.2	Labelling	
5.3	ISSUES ARISING FROM PUBLIC SUBMISSIONS	9
6. RI	EGULATORY OPTIONS	11
6.1	OPTION 1 – NOT APPROVE FOOD FROM COTTON LINE LL25	
6.2	OPTION 2 – APPROVE FOOD FROM COTTON LINE LL25	11
7. IN	IPACT ANALYSIS	11
7.1	AFFECTED PARTIES	11
7.2	IMPACT OF REGULATORY OPTIONS	12
8. CO	ONSULTATION	13
8.1	PUBLIC SUBMISSIONS	13
8.2	WTO NOTIFICATION	14
9. TI	HE DECISION	14
10. IN	MPLEMENTATION AND REVIEW	14
	CHMENT 1 - DRAFT VARIATION TO THE <i>AUSTRALIA NEW ZE</i>	
	STANDARDS CODE	
ATTA(	CHMENT 2 - SAFETY ASSESSMENT REPORT	17
ATTAC	CHMENT 3 - SUMMARY OF PUBLIC SUBMISSIONS	53

#### **Executive Summary and Statement of Reasons**

An Application was received from Bayer CropScience Pty Ltd on 17 March 2004 seeking approval for food derived from genetically modified (GM) cotton line LL25 under Standard 1.5.2 – Food produced using Gene Technology of the *Australia New Zealand Food Standards Code* (the Code). Standard 1.5.2 requires that GM foods undergo a pre-market safety assessment before they may be sold in Australia and New Zealand. This is a cost-recovered application.

The new genetic trait in cotton line LL25 confers tolerance to the herbicide glufosinate ammonium. Tolerance to the herbicide is achieved by expression in the plant of a bacterially derived enzyme that specifically inactivates the herbicide, allowing the plants to survive and grow following herbicide application.

Cotton line LL25 has been developed for cultivation in the major cotton growing regions of the world including the United States and Australia. The Office of the Gene Regulator has granted the Applicant a licence for field trials of cotton line LL25 in Australia. Food derived from this cotton will initially be entering the market in Australia and New Zealand as an imported product, but may be produced domestically in Australia at some point in the near future.

#### Safety assessment

FSANZ has completed a comprehensive safety assessment of food derived from cotton line LL25. The assessment included consideration of: (i) the genetic modification to the plant; (ii) the potential toxicity and allergenicity of any new proteins; and (iii) the composition and nutritional adequacy of the food, including whether there had been any unintended changes.

No potential public health and safety concerns were identified in the assessment of food derived from cotton line LL25. Therefore, on the basis of all the available evidence, including detailed studies provided by the Applicant, it has been concluded that food derived from cotton line LL25 is as safe and wholesome as food derived from other cotton varieties.

#### Labelling

Under Standard 1.5.2, GM food must be labelled if novel DNA and/or protein are present in the final food or where the food has altered characteristics.

The only food products derived from cotton are cottonseed oil and linters, neither of which contain novel DNA. Cottonseed oil contains no traces of novel protein and linters were found to contain very low amounts of the novel protein. The linters themselves are not used as food, but are further processed for use in food. If novel protein is present in the final food, labelling would be required.

#### Impact of regulatory options

Two regulatory options were considered in the assessment: either (1) no approval; or (2) approval of food from cotton line LL25 based on the conclusions of the safety assessment.

Following an assessment of the potential impact of each of the options on the affected parties (consumers, the food industry and government), Option 2 is the preferred option as it potentially offers significant benefits to all sectors with very little associated cost. The proposed amendment to the Code, giving approval to food from cotton line LL25, is therefore considered of net benefit to both food producers and consumers.

#### Consultation

FSANZ undertook two rounds of public consultation in relation to this Application. In response, five submissions were received during the first round, and ten submissions were received in the second round. One of the first-round submissions was not in favour of approving cotton line LL25 and the remaining submitters expressed support for the Application, contingent on a satisfactory safety assessment. After the second round of consultation, five of the submissions were not in favour of the Application, whilst four submissions supported the Application. One submission expressed no opinion either way. The majority of submissions which were not in favour of approving the Application, were of a general nature and expressed concerns regarding the overall safety of GM crops.

#### **FSANZ Decision**

FSANZ agrees to approve the sale and use of food derived from cotton line LL25 in Australia and New Zealand and agrees to amend Standard 1.5.2 of the Code for this approval to take effect.

#### **Statement of Reasons**

FSANZ agrees to approve the sale and use of food derived from cotton line LL25 in Australia and New Zealand, for the following reasons:

- the safety assessment did not identify any public health and safety concerns associated with the genetic modification used to produce herbicide-tolerant cotton line LL25;
- food derived from cotton line LL25 is equivalent to food from other commercially available cotton varieties in terms of its safety for human consumption and nutritional adequacy;
- labelling of food fractions derived from cotton line LL25 will be required if novel DNA and/or protein is present in the final food;
- a regulation impact assessment process has been undertaken that also fulfils the requirement in New Zealand for an assessment of compliance costs. The assessment concluded that the amendment to the Code is of net benefit to both food producers and consumers; and
- the proposed draft variation to the Code is consistent with the section 10 objectives of the *Food Standards Australia New Zealand Act 1991* (FSANZ Act) and the regulatory impact assessment.

It is proposed that the draft variation to Standard 1.5.2 of the Code will come into effect on the date of gazettal.

#### 1. Introduction

An Application was received from Bayer Crop Science Pty Ltd on 17 March 2004 seeking approval for food derived from herbicide-tolerant cotton line LL25 under Standard 1.5.2 – Food produced using Gene Technology.

The genetic modification involved the transfer into the cotton plant of the *bar* gene derived from the bacterium *Streptomyces hygroscopicus*. The *bar* gene encodes the enzyme phosphinothricin acetyl transferase (PAT) which confers tolerance to the herbicide glufosinate-ammonium.

## 2. Regulatory Problem

Bayer CropScience has developed a new variety of herbicide-tolerant cotton, known as LL25. Before food derived from this cotton can enter the food supply in Australia and New Zealand, it must first be assessed for safety and an amendment to the Code must be approved by the FSANZ Board, and subsequently be notified to the Australia and New Zealand Food Regulation Ministerial Council. An amendment to the Code may only be gazetted once the Ministerial Council process has been finalised.

Bayer CropScience has therefore applied to have Standard 1.5.2 amended to include food derived from cotton line LL25 in the Table to clause 2.

#### 3. Objective

The objective of this Application is to determine whether it is appropriate to amend the Code to approve the use of food derived from cotton line LL25 under Standard 1.5.2. In developing or varying a food standard, FSANZ is required by its legislation to meet three primary objectives which are set out in section 10 of the FSANZ Act. These are:

- the protection of public health and safety;
- the provision of adequate information relating to food to enable consumers to make informed choices; and
- the prevention of misleading or deceptive conduct.

In developing and varying standards, FSANZ must also have regard to:

- the need for standards to be based on risk analysis using the best available scientific evidence;
- the promotion of consistency between domestic and international food standards;
- the desirability of an efficient and internationally competitive food industry;
- the promotion of fair trading in food; and
- any written policy guidelines formulated by the Ministerial Council.

In addressing the issue of approving the sale and use of food from cotton line LL25, the key objectives are the protection of public health and safety and the provision of adequate information to enable consumers to make informed choices.

In fulfilling these objectives, FSANZ will also have regard for the need for standards to be based on risk analysis using the best available scientific evidence and the desirability of an efficient and internationally competitive food industry.

#### 4. **Background**

The Applicant has developed cotton plants that are genetically modified for tolerance to the broad-spectrum herbicide glufosinate-ammonium. These cotton plants are referred to as cotton line LL25. The purpose of the modification is to allow for more effective weed control during cultivation of the crop.

The active ingredient of glufosinate-ammonium is phosphinothricin, which acts by inhibiting the plant enzyme glutamine synthase. Glutamine synthase plays a central role in the assimilation of ammonia and in the regulation of nitrogen metabolism in plants. Inhibition of glutamine synthase in plants by PPT causes rapid accumulation of ammonia leading to cell death.

Cotton is primarily grown for its fibre, however the cottonseed can be processed into a number of important by-products, some of which are used in food. The major by-products are oil, meal, hulls and linters with only the oil and the linters being used for human consumption. Cottonseed oil is used in a variety of food including cooking, salad and frying oils: mayonnaise, salad dressing, shortening, margarine and packaging oils. Cotton linters are used in high fibre dietary products as well as viscosity enhancers in, ice cream and salad dressing. Cottonseed meal is primarily used for stock food, and currently not sold for human consumption in Australia or New Zealand.

Cotton line LL25 was approved for food and feed use and environmental release in the United States in 2003 and in Canada in 2004. Food from cotton line LL25 will therefore be entering Australia and New Zealand initially as imported products.

Approval to undertake field trials in Australia of cotton line LL25 for breeding and precommercial evaluation has been granted by the Office of the Gene Technology Regulator (DIR 038/2003). Although cotton line LL25 is currently approved for field trials, it does not yet have approval for commercial release, however at some point in the future, food from this line may also be produced domestically in Australia.

#### 5. **Relevant Issues**

#### 5.1 Safety assessment of food from cotton line LL25

Food from cotton line LL25 has been evaluated according to the safety assessment guidelines prepared by FSANZ<sup>1</sup>. The safety assessment included the following:

- a detailed characterisation of the genetic modification to the plant;
- a consideration of the safety of any transferred antibiotic resistance genes;
- characterisation of any novel proteins, including their potential toxicity and allergenicity;

<sup>&</sup>lt;sup>1</sup> http://www.foodstandards.gov.au/ srcfiles/ACF6A6.pdf

• a consideration of the composition and nutritional adequacy of the food, including whether there had been any unintended changes to the food.

The Applicant submitted a comprehensive data package in support of their application and provided studies on the molecular characterisation of cotton line LL25, the potential toxicity and allergenicity of the PAT protein, compositional analyses of food derived from cotton line LL25, and animal feeding studies to demonstrate the nutritional adequacy of the food. In addition to information supplied by the Applicant, the evaluation also had regard to other available information and evidence, including from the scientific literature, general technical information, other regulatory agencies and international bodies.

No potential public health and safety concerns were identified in the assessment of food from cotton line LL25. Therefore, on the basis of all the available evidence, including detailed studies provided by the Applicant, it has been concluded that food derived from cotton line LL25 is as safe and wholesome as food derived from other cotton varieties. The full Safety Assessment Report is at **Attachment 2** to this document.

#### 5.2 Labelling

Under Standard 1.5.2, GM food must be labelled if novel DNA and/or protein are present in the final food and also where the food has altered characteristics.

The only food use of cotton is the cottonseed oil and linters, neither of which contains novel DNA. Cottonseed oil derived from cotton line LL25 did not contain protein, although trace amounts of the novel protein were found in the cotton linters, which comprise >99% cellulose. The linters themselves are not used as food, but are further processed, under denaturing conditions, for use in food. If novel protein is present in the final food, that food would require labelling.

#### 5.3 Issues arising from public submissions

In addition to the specific issues addressed below, FSANZ has also developed a Fact Sheet: *Frequently Asked Questions on Genetically Modified Foods – August 2002*, which responds to many of the general issues raised in connection with GM foods. The Fact Sheet may be obtained from the FSANZ website<sup>2</sup>.

5.3.1 Changes in herbicide application practices and toxicological characteristics of the herbicide deactivation by-product

The New Zealand Food Safety Authority raised two issues: whether the use of cotton line LL25 will cause a change in herbicide application practices; and the toxicological characteristics of the herbicide deactivation by-product, acetylated glufosinate ammonium.

#### 5.3.1.1 Response

Maximum residue levels (MRLs) in foods are regulated by the Australian Pesticide and Veterinary Medicines Authority (APVMA) in Australia, and the Agricultural Compounds and Veterinary Medicines Group of the New Zealand Food Safety Authority in New Zealand.

<sup>&</sup>lt;sup>2</sup> www.foodstandards.gov.au/mediareleasespublications/factsheets/factsheets2002/index.cfm

There is no MRL for glufosinate ammonium in cottonseed in Australia, therefore cottonseed products containing residues cannot be sold as food. There is also no Codex Alimentarius Commission MRL for glufosinate ammonium in cottonseed or cottonseed oil therefore in New Zealand residues greater than 0.1 mg/kg are not permitted.

Acetylated glufosinate ammonium is a deactivation by-product specific to the action of the novel gene that has been introduced into cotton line LL25. As detailed in the safety assessment report (Attachment 2), and in previous FSANZ assessment reports pertaining to glufosinate ammonium-tolerant plants, this compound is considered to be of minimal toxicological concern.

#### 5.3.2 Altered characteristics

The Environmental Health Unit, Queensland Health, queried whether food from LL25 cotton would have altered characteristics, which would require additional labelling.

#### 5.3.2.1 Response

Under Division 2 of Standard 1.5.2, a food produced using gene technology, which contains novel DNA and/or novel protein, or has altered characteristics, requires labelling.

Food from cotton line LL25 does not have altered characteristics and therefore does not require additional labelling in this regard. There was no novel DNA or protein found in the cottonseed oil, and it is unlikely to be found in the linters after processing, therefore no labelling is required. If novel DNA and /or protein are present in the final food, then labelling is required.

#### 5.3.3 Survival of DNA after processing

One submission questioned the "survival" of DNA from cottonseeds after a process such as pressing and subsequently after digestion of the food, suggesting that this DNA will pass into the blood stream and organs of consumers.

#### 5.3.3.1 Response

Cottonseed undergoes a series of processing stages culminating in the refining of crude cottonseed oil. This involves a bleaching and deodorisation steps and in some cases, additional hydrogenation or winterisation (NCPA, 2000)<sup>3</sup>. No DNA has been found in the final refined cottonseed oil, prepared for human consumption. Cotton linters may also be used in food products, but these too undergo extensive processing and are converted to brown stock with an alkaline wash (>0.75M sodium hydroxide) and temperatures over 100°C (NCPA, 1999)<sup>4</sup>.

<sup>&</sup>lt;sup>3</sup> NCPA (2000) *Cottonseed Oil. CSO Bulletin*. National Cottonseed Products Association,Inc. www.cottonseed.com. Accessed on 20 January 2005.

<sup>&</sup>lt;sup>4</sup> NCPA (1999) *Cottonseed and its products. CSIP* (10th). National Cottonseed Products Association,Inc. www.cottonseed.com. Accessed on 20 January 2005.

These conditions have been shown to denature proteins and no novel protein has been found in processed linter stock (Sims et al., 1996)<sup>5</sup>. Similarly, no novel DNA would be expected to be present in the processed linters.

Studies with humans showed that no GM material survived the passage through the whole digestive tract and that the likelihood of functioning DNA being taken up by bacteria in the human or animal gut is extremely low (FSA, 2003)<sup>6</sup>.

In considering the potential impact on human health, it is important to note that humans have always consumed large amounts of DNA as a normal component of food and there is no evidence that this consumption has had any adverse effect on human health. Furthermore, current scientific knowledge has not revealed any DNA sequences from ingested foods that have been incorporated into human DNA. Novel DNA sequences in GM foods comprise only a miniscule fraction of the total DNA in the food (generally less than 0.01%) and are therefore unlikely to pose any special additional risks compared with the large amount of DNA naturally present in all foods.

## 6. Regulatory Options

#### 6.1 Option 1 – not approve food from cotton line LL25

Maintain the *status quo* by not amending the Code to approve the sale of food derived from cotton line LL25.

#### 6.2 Option 2 – approve food from cotton line LL25

Amend the Code to permit the sale and use of food derived from cotton line LL25, with or without listing special conditions in the Table to clause 2 of Standard 1.5.2.

## 7. Impact Analysis

#### 7.1 Affected parties

• consumers, particularly those who have concerns about biotechnology;

- food importers and distributors of wholesale ingredients;
- the manufacturing and retail sectors of the food industry; and
- Government generally, where a regulatory decision may impact on trade or WTO obligations and enforcement agencies in particular who will need to ensure that any approved products are correctly labelled.

<sup>5</sup> Sims, S.R., Berberich, S.A., Nida, D.L., Segalini, L.L., Leach, J.N., Ebert, C.C., Fuchs, R.L. (1996) Analysis of expressed proteins in fiber fractions from insect-protected and glyphosate-tolerant cotton varieties. Crop. Sci. 36: 1212 – 1216.

<sup>&</sup>lt;sup>6</sup> FSA (2003) Making sure GM food is safe to eat. http://www.food.gov.uk/gmdebate/aboutgm/gm\_safety?view=GM+Microsite Accessed on 20<sup>th</sup> July 2005.

#### 7.2 Impact of regulatory options

In the course of developing food regulatory measures suitable for adoption in Australia and New Zealand, FSANZ is required to consider the impact of all options on all sectors of the community, including consumers, the food industry and governments in both countries. The regulatory impact assessment identifies and evaluates, though is not limited to, the costs and benefits of the regulation, and its health, economic and social impacts.

The following is a Final Assessment by FSANZ of the costs and benefits of the two regulatory options. This is based on information supplied by the applicant, issues raised in the two rounds of public comment on the Application and experience FSANZ has gained from consideration of previous applications relating to GM foods.

#### 7.2.1 *Option 1*

Consumers: Cost in terms of a possible reduction in the availability of certain food

products.

Cost associated with higher retail prices for segregated foods.

No impact on consumers wishing to avoid GM foods, as food derived from

cotton line LL25 is not currently permitted in the food supply.

Government: This decision may impact on monitoring resources as it could be necessary to

test imported cotton products to ensure an unapproved cotton line was not

being sold in Australia and New Zealand

Potential impact if considered inconsistent with WTO obligations but impact

would be in terms of trade policy rather than in government revenue.

Industry: Cost to the food industry to source either segregated or non-GM supplies.

Potential longer-term impact - any successful WTO challenge has the potential

to impact adversely on food industry.

#### 7.2.2 *Option 2*

Consumers: Benefit of lower prices, to the extent that savings from production efficiencies

are passed on.

Benefit of access to a greater range of products including imported food

products containing ingredients derived from cotton line LL25.

Unlikely to impact negatively on consumers wishing to avoid GM food as food

from other varieties of GM cotton is already permitted in the food supply.

Government: Possible impact. This decision may impact on monitoring resources.

Industry: Benefit to importers and distributors of overseas food products as the product

range is extended.

Benefit for food manufacturers in that the choice of raw ingredients is extended.

Benefit to food retailers in an increased product range.

Benefit to farmers in an increased crop range with improved crop management issues.

#### 7.2.3 Discussion

Option 1 would impose significant costs, particularly on consumers and the food industry sector, without offering any commensurate health benefit. This option is also likely to be inconsistent with Australia and New Zealand's obligations under the WTO. This option would also offer very little benefit to those consumers wishing to avoid GM foods, as food from other GM cotton varieties is already permitted in the food supply.

Option 2 is the preferred option as it potentially offers significant benefits to all sectors with very little associated negative impact.

The proposed amendment to the Code, giving approval to food from cotton line LL25, is therefore considered necessary, cost effective and of net benefit to both food producers and consumers.

#### 8. Consultation

#### 8.1 Public submissions

The Initial Assessment of this Application was advertised for public comment between 28 May 2004 and 7 July 2004. A total of five submissions were received during this period and a summary of these is included in **Attachment 3** to this Report.

Following the first round of consultation, FSANZ carried out a Draft Assessment of the Application, including a safety assessment of the food, taking into account the comments received in the first round of consultation. In assessing the safety of the food, specific issues relating to cotton line LL25 were addressed in the Draft Assessment Report.

On completion of the Draft Assessment, further public comment was invited between 25 May 2005 and 6 July 2005. In response to the release of the Draft Assessment Report, FSANZ received ten submissions that are summarised in **Attachment 3** to this Final Assessment Report.

In the second round of consultation, four submissions supported the Application, five did not support the Application and one submission expressed no preferred option.

FSANZ has now completed the assessment of the Application, involving a safety evaluation of the food and consideration of comments received in two rounds of public consultation. FSANZ will notify the outcomes of the Final Assessment Report to the Ministerial Council.

#### **8.2** WTO notification

As members of the World Trade Organization (WTO), Australia and New Zealand are obligated to notify WTO member nations where proposed mandatory regulatory measures are inconsistent with any existing or imminent international standards and the proposed measure may have a significant effect on trade.

There are no relevant international standards for GM foods, however the proposed amendment to the Code to allow food derived from cotton line LL25 may be of interest to other WTO member nations because it pertains to the safety of GM food and is likely to have a liberalising effect on international trade.

For these reasons, FSANZ notified the WTO under the Sanitary and Phytosanitary Measure (SPS) Agreement. No responses were received in response to the notification.

#### 9. The Decision

FSANZ agrees to approve the sale and use of food derived from cotton line LL25 in Australia and New Zealand, for the following reasons:

- the safety assessment did not identify any public health and safety concerns associated with the genetic modification used to produce herbicide-tolerant cotton line LL25;
- food derived from cotton line LL25 is equivalent to food from other commercially available cotton varieties in terms of its safety for human consumption and nutritional adequacy;
- labelling of certain food fractions derived from cotton line LL25 will be required if novel DNA and/or protein is present in the final food;
- a regulation impact assessment process has been undertaken that also fulfils the requirement in New Zealand for an assessment of compliance costs. The assessment concluded that the amendment to the Code is of net benefit to both food producers and consumers; and
- the proposed draft variation to the Code is consistent with the section 10 objectives of the *Food Standards Australia New Zealand Act 1991* and the regulatory impact assessment.

It is proposed that the draft variation to Standard 1.5.2 of the Code will come into effect on the date of gazettal.

## 10. Implementation and review

It is proposed that the draft variation come into effect on the date of gazettal.

## **Attachments**

- 1. Draft variation to the Australia New Zealand Food Standards Code
- 2. Safety assessment report
- 3. Summary of first and second round public submissions

#### **ATTACHMENT 1**

# DRAFT VARIATION TO THE AUSTRALIA NEW ZEALAND FOOD STANDARDS CODE

To commence: On gazettal

[1] Standard 1.5.2 of the Australia New Zealand Food Standards Code is varied by inserting into Column 1 of the Table to clause 2 –

Food derived from glufosinate ammonium tolerant cotton line LL25

#### SAFETY ASSESSMENT REPORT

# APPLICATION A533 – FOOD FROM GLUFOSINATE AMMONIUM TOLERANT COTTON LINE LL25

#### **SUMMARY AND CONCLUSIONS**

#### **Background**

Food derived from genetically modified (GM) cotton line LL25 has been assessed for its safety for human consumption. This cotton line has been genetically modified to be tolerant to the herbicide glufosinate ammonium and has been developed principally for cultivation in the United States and Canada. The line in this application is known commercially as LibertyLink® cotton.

A number of criteria have been addressed in the safety assessment including: a characterisation of the transferred genes, their origin, function and stability; changes at the DNA, protein and whole food levels; compositional analyses; evaluation of intended and unintended changes; and the potential for the newly expressed proteins to be either allergenic or toxic to humans.

#### **History of Use**

Cotton is grown primarily for the value of its fibre with cottonseed and its processed products being a by-product of the crop. Humans have consumed cottonseed oil, the major product of cottonseed, for decades. Cottonseed oil is considered to be premium quality oil, valued for its high-unsaturated fatty acid content. The other food use of cottonseed is the linters, which are composed of greater than 99% cellulose. Cottonseed itself and the meal fraction are not presently used in Australia and New Zealand as a food for human consumption because they contain naturally occurring toxic substances. These toxins are essentially removed in the production of oil and linters, making them fit for human consumption. The types of food products likely to contain cottonseed oil are frying oils, mayonnaise, salad dressing, shortening, and margarine. After processing (NCPA, 1990), linters may be used as high fibre dietary products and thickeners in ice cream and salad dressings.

#### **Description of the Genetic Modification**

Cotton line LL25 was generated through the transfer of the *bar* gene to the non-transgenic cotton line Coker 312. The *bar* gene encodes the protein phosphinothricin acetyltransferase (PAT), an enzyme that confers tolerance to glufosinate ammonium (phosphinothricin). The *bar* gene is derived from the soil bacterium *S. hygroscopius*.

No functional antibiotic resistance genes were transferred to cotton LL25. Detailed molecular and genetic analyses of cotton line LL25 indicate that the transferred *bar* gene is stably integrated into the plant genome at a single insertion site and is stably inherited from one generation to the next.

17

#### **Characterisation of Novel Protein**

Cotton line LL25 express a single novel protein – PAT. Protein expression analyses indicate that PAT is expressed at low levels or is undetectable in the cotton and their processed fractions and therefore exposure to the protein through consumption of food derived from cotton line LL25 would be negligible, if at all. In cotton line LL25, PAT was present at levels ranging from 48 to 75  $\mu$ g/g fresh weight (equivalent to 0.019% to 0.036% of the total crude protein) in fuzzy seed and from 0.13 to 1.4  $\mu$ g/g fresh weight (equivalent to 0.001% to 0.006% of the total crude protein) in lint. Levels of PAT were much lower in the cotton hulls and meal and were undetectable in crude or deodorised oil, the main cottonseed products used in the human food supply.

The safety of PAT has been assessed on numerous previous occasions by FSANZ. In all instances it has been concluded that PAT is non-toxic to humans and has limited potential as a food allergen.

#### **Compositional Analyses**

Compositional analyses were done to establish the nutritional adequacy of cotton line LL25, and to compare it to non-transformed control lines and commercial varieties of cotton. The constituents measured were protein, fat, carbohydrate, ash, moisture, fibre, fatty acids, amino acids, minerals and the anti-nutrients, gossypol, cyclopropenoid acids and phytic acid, trypsin inhibitor, lectins, isoflavones, raffinose and stachyose.

No differences of biological significance were observed between the cotton line LL25 and its non-GM counterparts. Several minor differences in key nutrients and other constituents were noted however the levels observed represented very small percentage changes and do not indicate an overall pattern of change that would warrant further investigation. On the whole, it was concluded that food from cotton line LL25 is equivalent in composition to that from other commercial cotton varieties.

#### **Nutritional Impact**

The detailed compositional studies are considered adequate to establish the nutritional adequacy of the food and indicate that food derived from cotton line LL25 is equivalent in composition to food from non-GM cotton varieties. The introduction of food produced from cotton line LL25 into the food supply is therefore expected to have minimal nutritional impact. The nutritional adequacy of food produced from cotton line LL25 was also confirmed using a feeding study in rapidly growing broiler chicks. This demonstrated that the cottonseed meal from cotton line LL25 is equivalent to that from non-GM cotton in its ability to support typical growth and wellbeing.

#### **Conclusion**

No potential public health and safety concerns have been identified in the assessment of food from cotton line LL25. On the basis of the data provided in the present application, and other available information, food from this cotton line can be considered as safe and as wholesome as food produced from other cotton varieties.

#### 1. INTRODUCTION

Bayer CropScience submitted an application to FSANZ seeking approval for food derived from herbicide-tolerant cotton line LL25 under Standard 1.5.2 - Food Produced Using Gene Technology in the *Australia New Zealand Food Standards Code* (the Code).<sup>7</sup>

Cotton line LL25 has been genetically modified to be tolerant to the herbicide glufosinate ammonium. Glufosinate ammonium (also referred to as phosphinothricin) is a non-selective, contact herbicide that provides effective post-emergence control of many broadleaf and grassy weeds. The mode of action of the herbicide is to inhibit the enzyme glutamine synthetase, an essential enzyme involved with ammonium accumulation and nitrogen metabolism in plants. The inhibition of glutamine synthetase results in an over accumulation of ammonia in the plant, which leads to cell death. Tolerance to glufosinate ammonium is conferred though the expression in the plant of the enzyme phosphinothricin acetyltransferase (PAT), encoded by the bar gene from the soil bacteria Streptomyces hygroscopius. The production of PAT by cotton line LL25 enables the post emergence use of glufosinate ammonium herbicides without risk of damaging the crop. The applicant has stated that development of GM glufosinate ammonium tolerant cotton will provide a selective use for glufosinate ammonium, creating a valuable new weed management tool for cotton producers. Glufosinate-ammonium is currently registered in Australia under the commercial name of Basta® for non-selective uses, or Finale® for turf and home garden uses, and as Buster® in New Zealand.

Cottonseed is processed into four major by-products: oil, meal, hulls and linters. Only the oil and the linters are used in food products in Australia and New Zealand. Cottonseed oil is used in a variety of foods including cooking, salad and frying oils: mayonnaise, salad dressing, shortening, margarine and packaging oils. Cottonseed oil is the third major vegetable oil produced in the U.S., behind soybean and corn oil (NCPA 1999). It is considered to be premium quality oil, due to its balance in unsaturated fatty acids and high tocopherol (Vitamin E) content and stability when used as frying oil. Cotton linters are used as a cellulose base in high fibre dietary products as well as viscosity enhancers in toothpaste, ice cream and salad dressing. Linter fibre is also used to improve the viscosity of dressings and is commonly used to bind solids in pharmaceutical preparations such as tablets. Linter pulp also has diverse uses in the paper industry, in fingernail polishes and printed electrical board circuits for use in the computer and electronics industry (NCPA, 1999). Cottonseed meal is primarily used for stock food and is not currently sold for human consumption in Australia or New Zealand.

Cotton line LL25 has been developed for cultivation in the United States, Canada and Australia. The Office of the Gene Technology Regulator (OGTR) has granted the applicant a licence for field trials of this cotton in Australia (DIR038/2003). It is intended that cotton line LL25 will be used in conventional breeding programs and may therefore enter the Australian food supply as both domestic and imported food products, once LibertyLink cotton has been approved for commercial production.

\_

<sup>&</sup>lt;sup>7</sup> For the purpose of this assessment "line" denotes a plant (cotton) containing a particular genetic modification derived from a unique transformation event. The usage is intended to be inclusive of the introduction of the genetic modification into other plant (cotton) backgrounds by conventional breeding. For the legal definitions of "line" and "transformation event" refer to the drafting in Attachment 1 of this assessment report.

Cotton is not grown in New Zealand and therefore food from cotton line LL25 will enter the New Zealand food supply as imported, processed food products only.

#### 2. HISTORY OF USE

#### 2.1 Donor Organisms

#### **Streptomyces hygroscopius**

The source of the *bar* gene is the bacterium *Streptomyces hygroscopius*. *S. hygroscopius* belongs to the *Streptomyceta*, and is generally soil-borne, although it may be isolated from water. *Streptomyces* are not typically pathogenic to animals or humans, and few species have been shown to be phytopathogenic (Bradbury, 1986; Kutzner, 1981). A number of species within the genus produce highly active antibiotics and also effective mechanisms of defence against antibiotics. The source of the current *bar* gene was *S. hygroscopius*, strain ATCC21705 (Murkami et al., 1986).

#### Cauliflower mosaic virus

The 35S promoter element is derived from the plant virus CaMV and controls the expression of the *bar* gene. CaMV is a double stranded DNA caulimovirus with a host range restricted primarily to cruciferous plants.

Although CaMV is a known plant pathogen, only a single DNA fragment of the CaMV genome corresponding to a promoter, has been transferred into cotton (Odell et al., 1985). No other DNA fragments, including the genes that code for the pathogenicity of the virus, have been transferred into cotton line LL25.

#### Agrobacterium tumefaciens

A. tumefaciens has been used as the source for the 3' nos, which terminates transcription and directs polyadenylation, of the bar gene in cotton line LL25.

The species *Agrobacterium tumefaciens* is a Gram-negative, non-spore forming, rod-shaped bacterium commonly found in the soil. It is closely related to other soil bacteria involved in nitrogen fixation by certain plants.

Agrobacterium naturally contains a plasmid (the Ti plasmid) with the ability to enter plant cells and insert a portion of its genome into plant chromosomes. Normally therefore, Agrobacterium is a plant pathogen causing root deformation mainly with sugar beets, pome fruit and viniculture crops. However, adaptation of this natural process has now resulted in the ability to transform a broad range of plant species without causing adverse effects in the host plant. A. tumefaciens has no known pathogenicity to humans.

#### 2.2 Host Organism

Gossypium hirsutum L.

Cotton (*Gossypium hirsutum* L.) is grown as a commercial crop worldwide and has a long history of safe use for both human food and stock feed. The cultivar Coker 312 was used as the parental variety for transformation. Coker 312 is a United States Protected Variety of SEEDCO Corporation (PVP 7200100). Coker 312 was developed from a cross of Coker 100 with (Delta and Pine Land) D&PL-15 and selected through successive generations of line selection.

Cotton is grown typically in arid regions of the tropics and sub-tropics. It is primarily grown as a fibre crop with the resulting cottonseed being processed as a by-product. Cottonseed is processed into four major by-products: oil, meal, hulls and linters (Figure 1), but only the oil and the linters are used in food products. Food products from cottonseed are limited to highly processed products due to the presence of the natural toxicants, gossypol and cyclopropenoid fatty acids in the seed. These substances are removed or reduced by the processing of the cottonseed into oil and linters.

Cottonseed oil is regarded as premium quality oil and has a long history of safe food use. It is used in a variety of foods including frying oil, salad and cooking oil, mayonnaise, salad dressing, shortening, margarine and packing oil. It is considered to be healthy oil as it contains predominantly unsaturated fatty acids. Cottonseed oil has been in common use since the middle of the nineteenth century (Jones and King 1990; Jones and King 1993) and achieved GRAS (Generally Recognised As Safe) status under the United States Federal Food Drug and Cosmetic Act because of its common use prior to 1958. In the US, it ranks third in volume behind soybean and corn oil, representing about 5-6% of the total domestic fat and oil supply.

Cotton linters are short fibres removed from the cottonseed during processing and are a major source of cellulose for both chemical and food uses. They are used as a cellulose base in products such as high fibre dietary products as well as a viscosity enhancer (thickener) in ice cream, salad dressings and toothpaste.

The other major processed products derived from cottonseed are meal and hulls, which are used as stock feed. Cottonseed meal is not used for human consumption in Australia or New Zealand. Although it has permission to be used for human food (after processing) in the US and other countries, it is primarily sold for stock feed. Human consumption of cottonseed flour has been reported, particularly in Central American countries and India where it is used as a low cost, high quality protein ingredient in special products to help ease malnutrition. In these instances, cottonseed meal is inexpensive and readily available (Ensminger 1994, Franck 1989). Cottonseed flour is also permitted for human consumption in the US, provided it meets certain specifications for gossypol content, although no products are currently being produced.

In Australia, the area of cotton harvested in 2004 - 5 was 315,000 hectares and the predicted harvested area for 2005 - 2006 is 341,000 hectares (ABARE, 2005.) Cotton is not grown in New Zealand.

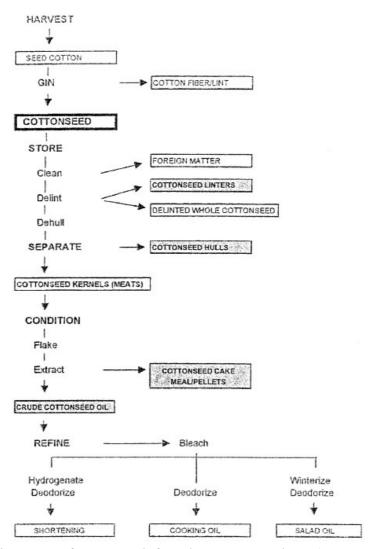


Figure 1: Processing steps of cottonseed, from harvest to products (NCPA, 2000)

#### 3. DESCRIPTION OF THE GENETIC MODIFICATION

#### 3.1 Method used in the genetic modification

The new gene was introduced into the cotton plant (*Gossypium hirsutum* L, Coker 312 var.), by *Agrobacterium* mediated transformation (Zambryski, 1992). This is achieved using a plasmid vector (pGSV71), which allow specific genes, integrated into the *Agrobacterium* T-DNA between regions known as the left and right borders, to be transferred to the plant. In this application, one plasmid carrying the required genes was used to generate line LL25.

Agrobacterium mediated transformation involves incubation of the bacteria carrying the particular plasmid with plant cells for a few hours to days, during which time T-DNA transfer takes place. The cells are then washed and cultured in the presence of the selection agent, glufosinate ammonium, and transformed shoots are regenerated and characterised.

#### **3.2** Function of novel genes

The section of plasmid (the expression cassette) transferred into cotton line LL25 is illustrated in Figure 2. This portion of the pGSV71 plasmid contains the genes that encode the *bar* gene and the regulatory elements that control the expression of this gene in the transgenic cotton. All the genetic elements present in the expression cassette are described in Table 1.

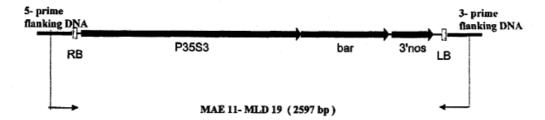


Figure 2: Linear map of insert in cotton line LL25 (MAE11-MLD19 fragment)

#### The bar gene

The *bar* (*b*ial*a*phos-*r*esistance) gene was isolated from *Streptomyces hygroscopius*, strain ATCC21705 (Murakami et al., 1986). It encodes the enzyme **p**hosphinothricin acetyltransferase (PAT), which confers resistance to glufosinate ammonium.

The bacteria *Streptomyces hygroscopius*, also naturally produces the antibiotic bialaphos, which is an effective broad-spectrum herbicide. By acetylating the free amino group of phosphinothricin (PPT), the PAT enzyme prevents autotoxicity in the bacterial organism and generates complete resistance towards high doses of PPT, bialaphos or the synthetically produced glufosinate-ammonium.

Thus, the gene encoding the PAT enzyme serves as both an antibiotic-biosynthetic gene and an antibiotic-resistance gene (Murakami et al., 1986; Thompson et al., 1987).

Since the native *bar* gene has a GTG initiation codon, this was modified to the plant-preferred ATG initiation codon, to guarantee correct translation initiation and increased expression levels in plants (De Block et al., 1987). The amino acid sequence of the resultant PAT is not changed by this modification.

The *bar* gene is under the control of a plant viral promoter (P35S) which has been used for constitutive expression of the PAT protein in all tissues of the plant. Expression of the introduced transgene was analysed using Northern blot analysis, detailed in "Protein expression analysis" on p.32.

23

Table 1: Genetic elements present in the expression cassette in cotton line LL25

Symbol	Definition	Source	Size (bp)	Reference	Function
RB	Right border repeat	Agrobacterium tumefaciens	25	Gielen et al., 1984	Required for transfer of T-DNA in the plant cell. No function in the plant cell
	Polylinker sequence	synthetic	28		Plasmid cloning site
P35S3	Promoter	cauliflower mosaic virus	1385	Odell et al., 1985	High level constitutive expression of bar gene in the cotton plant.
bar	Glufosinate ammonium tolerance bar gene	Streptomyces hygroscopius	552	Thompson et al., 1987	Herbicide tolerance and selectable marker used to select for transformed plant cells.
	Polylinker sequence	synthetic	19		Plasmid cloning site
3'nos	Terminating signal of bar gene	Agrobacterium tumefaciens	261	Depicker et al., 1982	transcription termination signal
	Polylinker sequence	synthetic	51		Plasmid cloning site
LB	Left border repeat	Agrobacterium tumefaciens	25	Gielen et al., 1984	Required for transfer of T-DNA in the plant cell. No function in the plant cell

#### 3.3 Characterisation of the genes in the plant

Traditional molecular techniques were used to analyse the inserted DNA in cotton line LL25. Southern blot analysis was used to determine the insert copy number, intactness of the PAT coding region, intactness of the PAT expression cassette, and to assess whether vector backbone sequences were introduced during the transformation process.

Test material was taken from cotton line LL25 and from untransformed plants of the same cultivar, Coker 312, as a control. The transformed plants were characterised at the molecular and biochemical level using a range of laboratory techniques and procedures outlined below in Table 2.

Table 2: Outline of molecular and biochemical methods used for identification of glufosinate-ammonium tolerant cotton line LL25

Analysis method	Purpose	
Southern Hybridisation	<ul> <li>Detection of the gene cassette in the cotton plant genome</li> <li>Quantification of the insertions in the plant genome</li> <li>Verification of the physical linkage of the introduced genes</li> <li>Verification that inserted DNA corresponds with plasmid DNA</li> <li>Investigation of T-DNA borders</li> <li>Identification of the transgenic line by it</li> </ul>	
	hybridisation pattern.	
Polymerase Chain Reaction (PCR)	<ul> <li>Verification of the presence of the introduced gene</li> <li>Characterisation of plant DNA sequence flanking the inserted DNA</li> </ul>	
Northern Blotting	<ul> <li>Analysis of the expression of the transgene in different plant tissues (seeds, leaves, stem and root)</li> <li>analysis of cryptic expression in flanking plant DNA/insertion junction regions.</li> </ul>	
Bioinformatics	- evidence of novel transcripts arising from transformation event (at either junction of the insert)	
PAT assay	- Quantification of enzymatically active PAT enzyme	

#### **Insert and copy number**

Southern hybridisation was used to confirm the number and nature of the DNA insertions in cotton line LL25. Cotton line LL25 DNA, non-transgenic Coker 312 genomic DNA and pGSV71 plasmid DNA were digested with eleven different restriction enzymes, processed by gel electrophoresis, transferred by blotting to nylon membranes and probed with a probe covering the T-DNA sequence.

The copy number was determined by digesting cotton line LL25 genomic DNA with Eco R1, which cuts once only within the insert. Only one band was visible, indicating that a single insert was present.

#### PCR and sequence analysis

A discriminating polymerase chain reaction (PCR) protocol was used to amplify the complete insert of cotton line LL25. The fragment obtained was then purified and sequenced for comparison with the pGSV71 plasmid sequence. A few small differences (a 1 bp insertion, 2 bp deletions and 1 bp substitution) were noted between the consensus sequence obtained from the PCR fragment and the pGSV71 plasmid sequence.

The sequence of the inserted fragment was verified by re-amplification and subsequent sequence determination of the corresponding region of the LL25 insert and the transforming plasmid. The alignment of the transgenic LL25 sequence and the pGSV71 plasmid sequence resulted in an exact alignment of the functional elements contained within the T-DNA.

The determination of inserted sequences in cotton line LL25 confirmed the presence of one copy of the T-DNA.

#### Flanking regions and Open Reading Frame analysis

PCR analysis was used to determine the presence/absence of the right and left-hand borders of the inserted sequence. This analysis showed that the complete right border direct repeat sequence had not been inserted in cotton line LL25 and that the endpoint of the T-DNA was situated within the left border terminal repeats.

Southern blot analysis, with four overlapping probes, confirmed the absence of vector backbone sequences in the transformed cotton line LL25. The nature of the right and left border flanking sequences of cotton line LL25 was confirmed, both by PCR and Southern blot analysis, as being of *Gossypium hirsutum* plant origin.

Northern Blot analysis was used to confirm the absence of cryptic expression at the right and left-hand border junctions. DNA fragments containing plant DNA/insert junction sequences were isolated and subcloned in a pGEM-T vector. Plasmid DNA of relevant transformant clones was used as a template to synthesise sense and antisense transcripts homologous to plant DNA/insertion junction sequences. The transcripts obtained were used as probes in Northern blot analysis. Probes were prepared to cover 677 bp upstream of the right border flanking plant DNA and 412 bp downstream of the left border flanking plant DNA. The analysis showed that the experimental set-up gave detection limits of 0.2 and 0.5 pg of right and left border RNA transcripts (incoming and outgoing signals) respectively, and that no positive signal could be detected with the cryptic expression probes in seeds, leaves, roots or stems of cotton line LL25 and it's non-transgenic counterpart.

In addition to Northern blot analysis, bioinformatics analysis was conducted to confirm the absence of cryptic expression in the flanking plant DNA/insertion junction regions of cotton line LL25. BLASTn and BLASTx sequence similarity searches revealed that there were no meaningful sequence similarities with published sequences. The Open Reading Frame (ORF) tool identified twenty-six putative cryptic ORFs in the right and left border integration sequences of cotton line LL25 and BLASTp sequence similarity searches were carried out on each sequence. Further bioinformatics analysis showed that none of the ATG codons encoding the first amino acid of each putative cryptic ORF were considered as potential initiation codons. Despite three of the ORF sequences sharing sequence similarity with known proteins, no regulatory motifs, which comprise core promoter structures, were found upstream from these ORFs. As this DNA region cannot be considered as potentially involved in transcription initiation, these ORFs are not considered to be biologically meaningful. Additionally, none of the core promoter motifs and 3'untranslated region regulatory signals identified in the right and left-hand border integration sequences of cotton line LL25, were considered to be functional.

The bioinformatics analysis indicated overall that the identified putative ORFs lack the appropriate upstream transcriptional regulatory sequences and are unlikely to be expressed.

#### Conclusion

Detailed molecular analyses have been carried out on cotton line LL25 to characterise the inserted DNA. Results indicate that one copy of the T-DNA was introduced at a single locus in the cotton genomic DNA.

The bar gene was intact and no significant changes occurred to the DNA sequences of the insert during transformation. The small differences noted between the PCR fragment consensus sequence and the plasmid sequence are unlikely to alter PAT protein expression or encode for any novel protein.

#### 3.4 Stability of the genetic changes

#### **Breeding process**

Following transformation, the transformed cotton line LL25 was backcrossed with its isogenic non-transgenic parental line, Coker 312. The progeny of this backcross were tested for expression of the bar gene using a standard Liberty® spray; 51.4% of the plants were found to be susceptible to glufosinate ammonium, indicating a segregation pattern of approximately 1:1 as expected for simple gene inheritance.

#### Segregation analysis

Segregation data comparing the frequency of the observed-to-expected numbers of progeny expressing the PAT protein were analysed statistically using the Chi-squared analysis. The ratio of resistant: susceptible plants for all generations segregated as expected for a single insertion site (Table 3).

Table 3: Segregation analysis of cotton line LL25

Parents and zygosity	Generation	Ratio R:S	Observed		Expected		χ square values	
for the bar locus			R	S	R	S	Calc.	p =0.05 1df
Self-pollinated hemizygous T1 plants [(bar/-)x(bar/-)]	Individual T2 plants <sup>2</sup>	3:1	2959	957	2937	979	0.66	3.84
Self-pollinated hemizygous T1 plants [(bar/-)x(bar/-)]	T2 boll rows 3	1:2	89	145	78	156	2.33	3.84
Hemizygous T0, or T1 crossed with elite recurrent parent [(bar/-)x(-/-)]	F1 <sup>4</sup>	1:1	659	597	628	628	3.06	3.84
1 <sup>st</sup> back-cross of F1 plants with recurrent parent [(bar/-)x(-/-)]	BC1 <sup>4</sup>	1:1	166	172	169	169	0.11	3.84
1 <sup>st</sup> self-pollinartion of hemizygous BC1 [(bar/-)x(bar/-)]	BC1F2 <sup>4</sup>	3:1	824	270	820	274	0.08	3.84

Assumes a one locus model. There was no significant difference (p=0.05) for the χ square goodness-of-fit test for the hypothesis of one locus. To reject the null hypothesis, the χ square value must be greater than 3.84, with one degree of freedom;
 Every plant counted in every row, data pooled for this analysis;
 Segregation of entire versus partially resistant T2 boll rows derived from resistant T1 plants. Homozygous boll rows (no segregation for resistance) were the source of the lines that were used in early event agronomic and stability studies; and
 Data pooled across genetic backgrounds (no background effect evident).

R=resistant; S=susceptible; T0= primary Coker312 transformant; T1= hemizygous (bar/-), progenies of selfpollinated T0 plant surviving the Liberty treatment (zygosity confirmed by subsequent T2 progeny tests)

#### **Genetic Stability**

To demonstrate the stability of the insertion event (in cotton line LL25) in different backgrounds and environments, genomic DNA was isolated from roughly twenty individual plants of different genetic backgrounds and across multiple generations.

Table 4 lists three generations of cotton line LL25 crossed with Coker 312 as the recurrent parent (i.e. T4, T5 and T6); other backgrounds tested were FiberMax 966, FiberMax 832 (two seed lots), FiberMax989, HS26 and AVS9023.

Table 4: Overview of the tested generations and backgrounds of cotton line LL25.

Generation	Background
T4	Coker 312
T5	Coker 312
BC3/F3	FM966
BC3/F3 (A)	FM832
BC3/F3 (B)	FM832
BC3/F3	FM989
BC3/F3	HS26
BC3/F3	AVS9023
T6	Coker 312

Southern blot analysis demonstrated that the internal T-DNA fragment and right border integration fragment of cotton line LL25, resulting from restriction enzyme cleavage in the integrated T-DNA and in the adjacent plant DNA, were identical in all tested samples. The T6 generation of cotton line LL25 was grown at eleven different locations in the USA; Southern blot analysis consistently showed the T-DNA to be stable in all cases.

#### Conclusion

The transformation event in cotton line LL25 was shown to be stable over several generations and in different genetic backgrounds. The integrated T-DNA in cotton line LL25 was also shown to be stable when plants were grown in different environments.

#### 3.5 Antibiotic resistance genes

Antibiotic resistance genes can be present in some transgenic plants as a result of their use as marker genes in the laboratory or in the field. It is generally accepted that there are no safety concerns with regard to the presence in the food of the antibiotic resistance gene DNA *per se* (WHO 1993). There have been concerns expressed however that there could be horizontal gene transfer of antibiotic resistance genes from ingested food to microorganisms present in the human digestive tract and that this could compromise the therapeutic use of some antibiotics.

Cotton line LL25 does not contain an antibiotic resistance marker gene. The *bar* gene confers tolerance to glufosinate-ammonium herbicides both in culture (during the initial selection stages of transgenic plants in the laboratory) and when applied to whole plants in the field and therefore no other selectable marker gene was required.

#### 3.6 Presence of DNA in food fractions

PCR analysis was used to determine if novel DNA, comprising the DNA insertion event of cotton line LL25, could be detected in raw agricultural commodities (seed and lint) as well as the processed fractions (seed cotton, de-linted seed, linters, cottonseed hulls, toasted meal, crude oil and deodorised oil).

Novel DNA was detectable in all the raw commodities (as expected) and most processed fractions of cotton line LL25. Deodorised oil, the most highly processed product (NCPA, 2000), did not contain any detectable DNA, including novel DNA.

#### 4. CHARACTERISATION OF NOVEL PROTEINS

#### 4.1 Biochemical function and phenotypic effects

The mode of action of glufosinate-ammonium (or phosphinothricin) is to inhibit the plant enzyme glutamine synthetase (GS), an essential enzyme in nitrogen metabolism and amino acid biosynthesis in plants. The result of GS inhibition is the over accumulation of inorganic ammonia leading to the death of plant cells.

The only novel protein in cotton line LL25 is PAT.

#### **PAT**

Phosphinothricin acetyl transferase (PAT) is encoded by the *bar* gene and is the enzyme responsible for detoxification of the herbicide phosphinothricin (L-PPT) in cotton line LL25. PPT is a potent inhibitor of the enzyme glutamine synthetase (GS) in both bacteria and plants, where it apparently binds competitively to the enzyme by displacing L-glutamate from the active site. GS converts glutamate and ammonia into glutamine and the binding of L-glufosinate-ammonium (L-GA) to GS results in the build-up of ammonia that inhibits photophosphorylation in photosynthesis (Wild and Wendler, 1990). Ammonia, although a plant nutrient and metabolite, is toxic in excess and leads to death of plant cells.

The PAT protein catalyses the conversion of L-GA to N-acetyl-L-GA, which does not inactivate GS. Therefore, plants expressing the PAT enzyme are tolerant to glufosinate ammonium herbicides. The *bar* gene in *S. hygroscopius* encoding for PAT, functions both as an integral part of the biosynthetic pathway of bialaphos and as an enzyme which confers resistance (Kumada, 1988).

The P35S promoter is used to express the *pat* gene constitutively throughout the plant. Transgenic plants expressing the PAT protein are tolerant to high doses of commercial formulations of glufosinate-ammonium (eg. Basta®, Buster®, Harvest ® and Liberty ®).

The PAT enzyme is an acetyl transferase consisting of 183 amino acids; it has a molecular weight of 22 kDa, and exhibits enzyme specificity for both L-glufosinate (phosphinothricin, L-PPT) and demethylphosphinothricin (DMPT) in the acetylation reaction (Thompson, 1987). In the presence of acetyl-CoA, the PAT protein catalyses the acetylation of the free amino group of L-PPT, to N-acetyl-L-PPT, a compound that does not inactivate glutamine synthetase. The PAT enzyme has also been shown to have a very low affinity to related compounds and amino acids; even excess glutamate is unable to block the PPT-acetyltransferase reaction (Thompson et al., 1987). Acetyl-transferase activity is heat- and pH-dependent (Wehrmann et al., 1996); PAT shows its maximum activity at 40-45°C, and complete thermoinactivation occurs at 60°C (10 min) and above. The optimum pH for PAT is 8.5, but it is active over a pH range of 6 to 11.

#### 4.2 Protein expression analysis

In cotton line LL25 the only novel protein expected to be expressed is the PAT protein. Expression of this protein was determined using Enzyme Linked Immunoabsorbent Assay (ELISA), which quantifies the amount of the PAT enzyme and Northern blot analysis, in which the PAT mRNA transcript was quantified.

#### **Studies submitted:**

Kowite, W.J. and Currier, T.C. (2001) PAT protein content in raw agricultural commodities of transgenic cotton event LL25, USA 2000. Aventis CropScience, Biotechnology Support Department 2T. W. Alexander Drive, Research Triangle Park, NC 27709, USA, Unpublished Aventis report # BK00B001.

Kowite, W.J. and Currier, T.C. (2002) PAT protein content in processed agricultural commodities of transgenic cotton event LL25, USA, 2000. Aventis CropScience, Biotechnology Support Department 2T. W. Alexander Drive, Research Triangle Park, NC 27709, USA, Unpublished Aventis report # BK00B003.

From a food safety viewpoint, it is important to determine the tissues and level of expression of the novel protein in cotton line LL25 in order to determine potential dietary exposure to this protein.

Six field trials were established in the southern U.S. states of Mississippi (two trials), Arkansas, Missouri, Texas and North Carolina. There were six transgenic plots (cotton line LL25) and three non-transgenic plots (Coker 312) at each test site and cotton was grown using typical production practices. The content of the PAT protein in cotton line LL25 was determined in cottonseed harvested from cotton which had either been treated with Liberty® or a conventional herbicide control program. Cottonseed from four field trials was collated and subsequently separated into four raw agricultural commodities (fuzzy seed (ginned cottonseed), cleaned seed, lint coat and lint) for total extractable protein and PAT analysis (Aventis report # BK00B001). Cottonseed from the other two field trials were utilised for a separate processing study (Aventis report # BK00B003) and for compositional analysis (Aventis report # BK00B002).

An Aventis in-house sandwich immunoassay (ELISA), with PAT specific polyclonal antibodies, was used to assess the amounts of PAT. The sensitivity of the ELISA assay ranged from 1.23 to 18.75 ng/g, in raw and fractionated cotton commodities. The PAT protein content ranged from 48 to 75  $\mu$ g/g fresh weight (equivalent to 0.019% to 0.036% of the total crude protein) in fuzzy seed and from 0.13 to 1.4  $\mu$ g/g fresh weight (equivalent to 0.001% to 0.006% of the total crude protein) in lint. For each of the cotton fractions, the PAT concentration showed statistically significant differences according to the cotton production site (i.e. environmental effects). PAT concentrations in the fuzzy seed, cleaned seed and in the lint also varied significantly according to the herbicide regime; the Liberty®-sprayed plants having slightly higher PAT concentrations than the non-sprayed plants. This could be due to an increase in metabolism of PAT induced by the presence of Liberty®. PAT was not found in the non-transgenic control line Coker 312.

In a parallel study, the amount of PAT protein was traced in different fractions of both unprocessed and processed cottonseed. ELISA indicated that the level of PAT in the final product was reduced as processing stringency increased (refer to Figure 1). Low levels of PAT were found in the cotton linters (6.17  $\pm$  0.79  $\mu g/g$ ), however this was determined in the unprocessed matrix.

When linters are used in food products, they undergo processing (for example, alkaline washing at high temperatures (NCPA, 1990), which would effectively denature and/or remove any protein present. No PAT was detected in either crude or deodorised oil, the main cottonseed products used in the human food supply.

Table 5: PAT content in unprocessed and processed cotton products as detected by ELISA

Matrix	PAT protein content	Crude protein	PAT protein content	
	$(\mu g/g) \pm SD$	content $(mg/g) \pm SD$	as % of crude protein	
Whole, linted	$66.5 \pm 8.6$	23.45	0.029	
cottonseed				
Cotton lint	$0.64 \pm 0.54$	2.13	0.003	
Delinted cottonseed	$114 \pm 10$	$243 \pm 1$	0.047	
Linters	$6.17 \pm 0.79$	$43.2 \pm 12.4$	0.014	
Cottonseed hulls	$11.0 \pm 2.1$	$59.8 \pm 0.1$	0.018	
Solvent extracted	$0.03 \pm 0.01$	$452 \pm 35$	7 x 10 <sup>-6</sup>	
meal				
Toasted meal	$0.02 \pm 0.003$	$450 \pm 16$	$5 \times 10^{-6}$	
Crude oil	not detected	not analysed	-	
Deodorised oil	not detected	not analysed	-	

To demonstrate the expression of the introduced transgene, Northern blot analysis was performed on leaf, stem, root and seed tissues, using sense and antisense *bar* probes. The analysis showed that the *bar* sequences present in cotton line LL25 were expressed in all tissues tested. Expression levels ranged from between 4 and 8 pg/ $\mu$ g total RNA in leaf and stem samples, and between 2 and 4 pg/ $\mu$ g total RNA in seeds. No cryptic transgene expression was found using the antisense *bar* probe.

In summary, the levels of PAT detected in seeds of cotton line LL25 were very low. Given the absence of any detectable protein in the refined oil and very low amounts in linters, human exposure to the PAT protein through the consumption of oil and linters derived from cotton line LL25 would be unlikely and if it did occur, the levels of protein would be negligible.

#### 4.3 Potential toxicity of novel protein

#### Studies submitted:

Kennel, P. (2002) Acute toxicity by intravenous injection in the mouse. Aventis CropScience. Study # SA01352. Aventis CropScience, 355, rue Dostoievski, BP 153, F-06903 Sophia Antipolis Cedex. Unpublished Aventis report.

Herouet, C. (2002) Overall amino acid sequence homology with known toxins and allergens. Aventis CropScience. Study # SA02198. Aventis CropScience, 355, rue Dostoievski, BP 153, F-06903 Sophia Antipolis Cedex. Unpublished Aventis report.

#### Acute oral toxicity

The potential toxicity of the PAT protein has been investigated by FSANZ on numerous previous occasions where acute oral toxicity studies in mice have been evaluated:

For example, A380 – glufosinate ammonium tolerant corn; A372 - glufosinate ammonium tolerant canola; A375 - glufosinate ammonium tolerant corn; A481 - glufosinate ammonium tolerant soybean. These studies do not indicate any evidence for toxicity and there is now general consensus that the PAT protein is not toxic to either humans or other animals (OECD, 1999).

An intravenous study (study # SA01352) examining the intravenous toxicity of the PAT protein was submitted in support of the absence of toxicity of the PAT protein, however FSANZ considers administration of novel proteins via the oral route to be more informative in relation to acute toxicity.

#### Similarity to known protein toxins

In addition to consideration of acute oral toxicity, the amino acid sequence of the PAT protein has also been compared to that of known protein toxins. The complete amino acid sequence of the PAT protein was compared with all protein sequences present in seven large reference databases: SwissProt, trEMBLE, GeneSeq-Prot, PIR, PDB, DAD and GenPept databases (Herouet, 2000). The algorithm used was BLASTP 2.2.2 (release Jan 08 2002) as a standard method for rapid and sensitive pairwise comparison of a query sequence to entire protein databases (Altschul et al., 1997).

The scoring matrix used was BLOSUM62, a series capable of directly examining multiple alignments of distantly related protein regions (Henikoff and Henikoff, 1992), which has been found to be optimal for detecting low level protein similarities with protein sequence lengths of more than 85 amino acids.

The BLOSUM62 matrix also enables a sequence comparison with no less than 62% divergence, thus avoiding over-emphasis of closely (evolutionary) related family members. The criterion used to indicate potential toxicity or allergenicity was a 35% identity with a toxin or allergenic protein on a window of 80 amino acids.

The overall homology search indicated significant homology only with other PAT proteins, especially the *pat* gene product (85% homology) from *Streptomyces* sp. Based on the overall homology search, the PAT protein encoded by the *bar* gene from *Streptomyces hygroscopius* does not have any significant homology with any known protein toxins.

#### Potential toxicity of glufosinate ammonium metabolites

Two metabolic pathways operate in glufosinate-ammonium tolerant plants to inactivate glufosinate-ammonium: N-acetylation of L-glufosinate producing N-acetyl-L-glufosinate (NAG) and the deamination of glufosinate and its subsequent conversion to 3-[hydroxyl (methyl) phosphinoyl] propionic acid (MPP). NAG is generally the main metabolite that is formed. As these metabolites are a by-product resulting from the activity of an introduced enzyme it is important that a consideration of its safety be included in any evaluation of glufosinate-ammonium tolerant cotton.

NAG is considered non-toxic to plants, invertebrates, rodents and mammals, including humans (OECD official use document, 1999; Hoerlein, 1994).

The International Programme on Chemical Safety (IPCS, 1999) has also reported that the toxicity of metabolites resulting from the interaction of glufosinate-ammonium with PAT can be considered less toxic or comparable to that of the parent compound. An ADI (acceptable daily intake) level of 0 - 0.2 mg/kg body weight was established for glufosinate-ammonium, and its metabolites NAG and MPP (IPCS, 1999).

In accordance with these results and other available evidence, an exemption from the requirement to establish a maximum permissible level for residues of PAT, and the genetic material necessary for its production, was granted by the United States Environmental Protection Agency in April 1997 (USEPA, 1997).

#### 4.4 Potential allergenicity of novel protein

Herouet, C. (2002) Epitope homology and glycosylation searches. Aventis CropScience. Study # SA02199. Aventis CropScience, 355, rue Dostoievski, BP 153, F-06903 Sophia Antipolis Cedex. Unpublished Aventis report.

Esdaile, D.J. (2002) *In Vitro* digestibility study in simulated gastric fluid. Aventis CropScience. Study # SA02173. Aventis CropScience, 355, rue Dostoievski, BP 153, F-06903 Sophia Antipolis Cedex. Unpublished Aventis report.

Esdaile, D.J. (2002) *In Vitro* digestibility study in simulated intestinal fluid. Aventis CropScience. Study # SA02174. Aventis CropScience, 355, rue Dostoievski, BP 153, F-06903 Sophia Antipolis Cedex. Unpublished Aventis report.

Van der Klis, R-J. (2003) Equivalence between the Phosphinothricin acetyl transferase (PAT) enzymes produced in cotton (*G. hirsutum*) and bacteria (*E. coli*). Bayer BioScience N.V., Molecular and Biochemical Analytical services, Protein characterisation, Nazerethsesteenweg 77, B-9800 Astene-Deinze, Belgium. Unpublished Bayer report.

#### Similarity to known allergens

In addition to the broad amino acid sequence homology study (Herouet, C., 2002) described above, it was necessary to analyse the established database in finer detail for the existence of shared allergenic epitopes (or immunoreactive sequences) which may have been missed during the broad homology analysis. This approach evaluated the potential amino acid sequence similarity of the PAT protein with epitopes (eight linearly contiguous identical amino acids, which is the minimum peptide length for a T-cell binding epitope) belonging to known allergens.

No similarities between the PAT protein and epitope of known allergens based on a "100% identity over a linear contiguous 8 amino acid segment" matching criteria were found. An *in silico* search using specific consensus sequences of potential glycosylation sites, often found in allergenic proteins, revealed no N- and O-glycosylation motifs. It is thought unlikely that the PAT protein will be glycosylated in plants.

Based on the overall homology search and the epitope homology search, the PAT protein encoded by the bar gene from Streptomyces hygroscopius does not share any significant homology with known allergens.

#### In vitro digestibility

Stability to digestion in simulated gastric and intestinal fluids has been considered an essential endpoint in assessing potential allergenicity, since several allergens are known to be stable for up to 24 hours in simulated gastric fluid.

The simulated human gastric fluid method described in the U.S. Pharmacopeia has been used to systematically compare the relative stability of a number of common food allergens with common safe food proteins and with proteins engineered into plants (Fuch and Aswood, 1996). Allergens remain stable for at least 2 minutes with the major allergens being stable for at least 60 minutes in simulated gastric fluids, as demonstrated by gel electrophoresis.

Digestion experiments were performed according to the hypothesis that food allergens must exhibit sufficient gastric stability (at least 15 minutes) in order to potentially reach the intestinal mucosa where absorption and sensitisation can occur. To ensure that these results were meaningful in cotton line LL25, an equivalency study comparing the PAT protein produced by bacteria (Escherichia coli) and the PAT protein produced in the leaf of cotton line LL25, was confirmed using SDS-PAGE and Western blot analysis. SDS-PAGE showed that the molecular weight of the PAT protein from E. coli was about 10 – 22kDa. SDS-PAGE was not sensitive enough to detect the PAT protein extracted from leaf samples of cotton line LL25, even though several other protein bands were observed in cotton leaf samples from cotton line 15 and Coker 312 plants (non-transgenic control plants), indicating the correct extraction of the proteins. The sensitive Western blot analysis indicated no significant difference in molecular weight between the bar gene-encoded PAT proteins produced by E. coli or leaf material of cotton line LL25. Both proteins showed a molecular weight of 20 – 22kDa. The proteins from the non-transgenic Coker 312 variety did not show any immunoreactivity. Based on the Western blot analysis it can be concluded that the PAT protein produced in E. coli is equivalent to the PAT protein from leaf material of cotton line LL25 under the experimental conditions used.

The PAT protein solutions were incubated with simulated gastric fluid (SGF) and simulated intestinal fluid (SIF) for different periods of time and then analysed by SDS-PAGE and Western blot analysis. The PAT protein was digested very rapidly with no residual protein visible after 30 seconds of incubation with SGF, in the presence of pepsin, at pH 2. Similarly, the PAT protein was totally digested within seconds when incubated with SIF and pancreatin, at pH 7.5. The proteases pepsin and pancreatin, enable protein degradation, and in their absence, the PAT protein remained practically intact.

Another study demonstrated that the PAT protein was no longer detectable by a silver-stained SDS-PAGE analysis after a brief incubation in simulated human gastric fluid (Wehrmann et al., 1996). This study also confirmed that when pepsin was omitted, no degradation of the PAT protein occurred.

These *in vitro* digestion experiments demonstrate that the PAT protein encoded by the *bar* gene has an extremely short structural and functional stability under simulated gastric and intestinal conditions.

Stability to heat and processing

When the PAT protein was subjected to temperatures of 60, 75 and 90 °C for up to 60 minutes, it remained detectable by Western blot analysis, indicating that the protein's tertiary structure was intact.

#### 4.5 Conclusion

Cotton line LL25 expresses one novel protein, PAT. The expression levels of the PAT protein in cotton line LL25 ranged from undetectable (in the oil) to 121 µg PAT protein/g dry weight (delinted cottonseed).

A number of studies have been done with the PAT protein to determine its potential toxicity and allergenicity. The PAT protein does not exhibit sequence homology with known protein toxins or allergens, and does not exhibit any of the physicochemical characteristics of known allergens. There is no evidence of acute toxicity from animal studies and the protein demonstrates digestive lability in conditions that mimic human digestion. The protein demonstrates heat stability and this result is inconsistent with previous studies on stability to heat and processing, however, given the digestive lability, it does not raise any safety concerns regarding potential allergenicity. Taken together, the evidence indicates that the PAT protein is unlikely to be either toxic or allergenic to humans.

#### 5. COMPOSITIONAL ANALYSES

A comparative approach focussing on the determination of similarities and differences between the GM food and its conventional counterpart aids in the identification of potential safety and nutritional issues and is considered the most appropriate strategy for the safety and nutritional assessment of GM foods (WHO 2000). A compositional analysis of the food is one of the important elements of the comparative approach. The critical components to be measured are determined by identifying key nutrients, key toxicants and anti-nutrients for the food source in question (FAO 1996). The key nutrients and toxicants/anti-nutrients are those components in a particular food that may have a substantial impact in the overall diet. These may be major constituents (e.g., fats, proteins, carbohydrates) or minor components (e.g., minerals, vitamins). Key toxicants are those toxicologically significant compounds known to be inherently present in the plant, such as those compounds whose toxic potency and level may be significant to health (e.g., solanine in potatoes if the level is increased).

#### 5.1 Nutrient analysis

Compositional analyses were undertaken of whole linted cottonseeds, cotton lint as well as different processed cottonseed products. The constituents analysed were selected on the basis that they comprise the important basic nutrients of cotton. These are proximates, micronutrients such as minerals and vitamin E, amino acids and fatty acids.

Transgenic cotton line LL25 and its non-transgenic control, were grown over fifteen different field trials carried out in 2000 and 2001 in the main cotton growing regions of the USA (North Carolina, Mississippi, Arkansas, Missouri and Texas). In every trial, three plots of non-transgenic control (Coker 312) and six plots of the transgenic cotton line LL25 were planted.

All the plots in each field trial were planted and cultivated under the same conditions except for those transgenic lines sprayed with glufosinate-ammonium (Liberty®). Three, out of the six transgenic plots, were sprayed at a normal application rate of 0.58 kg active ingredient/ha. To compensate for the environmental effects within a single location, replicate plots of single treatments were established.

#### Statistical analysis

In total, 135 cottonseed samples from 15 sites taken over two years were analysed for 52 components; the statistical analysis of the data was carried out using a commercially available statistical package (SAS version 6.12). Comparisons of the levels and variations of the components were made between the transgenic line (both sprayed and not-sprayed), its non-transgenic counterpart, and the natural range of variation for the respective characteristics in the standard. A discrepancy range of 20% was taken as acceptable, meeting most of the natural variation ranges for the measured components (TemaNord, 1998). The relative treatment difference between product averages, was taken based on the "Guidance for Industry Concerning Statistical Procedures for Bio-equivalence Studies Using a Standard Two Treatment Crossover Design" by the FDA (FDA, Div of Bio-equivalence, Office of Generic Drugs, 1997).

For each component and each site, mean values (mean), standard deviation (SD) and the coefficient of variance ((SDx100)/mean) were calculated. If the coefficient of variance was larger than 20%, the standard equivalence criterion was thought to be too strict due to high natural variation of the non-transgenic material. The variance components "between sites" and "within sites" were also estimated for each component to determine the reason for observed variance. If different results were found for a component between replicates of a single site, then the variance was found "within sites"; if the results for the single sites differed, the variance was found "between sites".

An analysis of equivalence was then performed for each component according to EC regulation guidelines for novel foods and novel food ingredients 258/97; the analysis was made first for each site and then over all sites. An analysis of variance (ANOVA) was calculated to assess the effect of treatment and site factors, both separately and interactively; a significant interaction was indicated at probability (p)< 0.05. Based on the ANOVA, 2-sided confidence intervals (95%) were calculated for the treatment differences. Two treatments were considered as equivalent, if the 95% confidence interval of the difference was within  $\pm$  20% of the mean value of the non-transgenic reference treatment.

#### **Cottonseeds and Cotton lint**

A summary of the outcomes of pooled comparisons of compositional data for non-transgenic samples and transgenic non-Liberty<sup>®</sup>- sprayed samples and between non-transgenic samples and transgenic Liberty<sup>®</sup>-sprayed samples, for all sites, is given in Tables 6-10.

Taking the two years' data sets as a whole, there were many instances of significant treatment x environmental (site) interactions (i.e. p < 0.05) and the coefficient of variance was also found to vary from 5 - 95% for different parameters both within and between sites (Table 6). This table indicates the tendency of the control, non-transgenic crop towards natural variation both between sites and within sites.

Furthermore, there were significant interactions between spraying regime and trial location, such variations and interactions can confound the data, but also aid in the interpretation of subsequent discrepancies in the results.

Summary tables of the compositional analyses (Tables 7 - 12) show a comparison of results for pooled data from all sites. The standard values reported were collated from different sources (OECD, 2002; FAO/WHO Food Standards. Codex Alimentarius, 2001) and are inherently restricted to natural variations in the cotton variety, the environment, the analytical method used, the number of samples tested and the statistical evaluation of the results achieved.

Table 6: Analysis of control group (non-transgenic, non-sprayed) plants. (n=45 for seed samples; n=18 for lint samples)

Parameter	p value for Treatment*Site	% coefficient of variance (cv)	%cv within sites
	interaction <sup>a</sup> (n=15)	between sites <sup>b</sup>	
Proximates (seed samples)			
Moisture	0.08	57.75	42.25
Fat	0.00	71.84	28.16
Protein	0.00	85.42	14.58
Ash	0.00	93.37	6.6
Total Carbohydrates	0.00	45.23	54.77
Crude Fibre	0.01	8.99	91.01
Acid detergent fibre	0.01	40.85	59.15
Neutral detergent fibre	0.01	14.45	85.55
MINERALS, VITAMINS			
Calcium	0.03	91.95	8.05
Phosphorus	0.01	76.27	23.08
Magnesium	0.51	36.79	63.21
Potassium	0.00	87.66	12.34
Iron	0.6	83.86	16.14
Zinc	0.1	43.21	56.79
Vitamin E	0.53	27.42	72.58
Anti-nutrients			
Gossypol - free	0.19	73.55	26.45
Gossypol - total	0.74	53.51	46.49
Phytic acid	0.00	87.35	12.65
Malvalic	0.6	62.39	37.61
Sterculic acid	0.45	38.56	61.44
Dihydrosterculic acid	0.14	46.83	53.17

<sup>&</sup>lt;sup>a</sup> interactions exist at p< 0.05

b values taken from analysis of control group (non-transgenic, non-Liberty® sprayed) plants.

Table 6: (continued): Analysis of control group (non-transgenic, non-sprayed) plants. (n=45 for seed samples; n=18 for lint samples)

Parameter	p value for Treatment*Site interaction a (n=15)	%cv between sites <sup>b</sup>	%cv within sites
Total Amino acids			
Alanine	0.00	74.33	25.67
Arginine	0.00	84.25	15.75
Aspartic acid	0.00	80.1	19.9
Cysteine	0.64	68.08	31.92
Glutamic acid	0.00	83.69	16.31
Glycine	0.00	78.88	21.12
Histidine	0.00	80.25	19.75
Isoleucine	0.00	78.03	21.97
Leucine	0.00	80.0	20
Lysine	0.01	72.14	27.86
Methionine	0.65	41.11	58.89
Phenylalanine	0.00	83.44	16.56
Proline	0.00	81.21	18.79
Serine	0.00	2.15	17.85
Threonine	0.00	80.69	19.31
Tryptophan	0.03	87.96	12.04
Tyrosine	0.00	76.42	23.58
Valine	0.00	81.29	18.71
Total fatty acids (wt method)			
C14:0 Myristic	0.00	99.05	0.95
C16:0 Palmitic	0.00	99.61	0.39
C16:1 Palmitoleic	0.00	95.59	4.41
C18:0 Stearic	0.00	97.33	2.6
C18:1 Oleic	0.00	98.62	1.38
C18:2 Linoleic	0.00	99.49	0.51
C18:3 Linolenic	0.00	70.79	29.21
C20:0 Arachidic	0.00	98.58	1.42
C22:0 Behenic	0.00	88.82	11.18
C24:0 Lignoceric	0.00	97.64	2.36
<b>Proximates</b> (lint samples, n=18)			
Moisture	0.04	77.87	22.13
Fat	0.07	82.61	17.39
Protein	0.03	47.43	52.57
Ash	0.05	89.76	10.24
Total Carbohydrates	0.05	89.3	10.7
Crude Fibre	0.00	77.17	22.83
Acid detergent fibre	0.05	73.26	26.74
Neutral detergent fibre	0.46	5.41	97.59

<sup>&</sup>lt;sup>a</sup> interactions exist at p< 0.05

## Proximate analysis

A summary of the proximate analyses for whole, linted cottonseed is shown in Table 7. No statistically significant differences were found between cotton line LL25 and the control line Coker 312 for the 15 sites analysed over two years.

b values taken from analysis of control group (non-transgenic, non-Liberty® sprayed) plants.

The transgenic line was found to be equivalent to the control line, both under a non-spraying and spraying regime, for all proximates. Also, all the values fell within the literature range (standard) values. There were significant site\*treatment interactions for all the proximate parameters except for moisture (Table 6).

Table 8 shows a summary of proximate analyses in lint of cotton line LL25 compared to the non-transgenic counterpart, Coker 312. The proximate levels in lint contain greatly reduced fat, protein and, to a lesser extent, ash levels compared to those in whole, linted cotton. No significant differences were found between transgenic and non-transgenic lines for total carbohydrates, crude fibre, acid and neutral detergent fibre. However, the site-by-site analysis of the moisture, fat, protein and ash components of lint indicated statistically significant differences between transgenic and non-transgenic samples. However, there was no clear tendency for variations (from the mean) in the samples. The Applicant attributed this to the difficulty in analysing the lint's high fibre matrix, as indicated by the high coefficient of variance calculated in the control samples for protein, fat and ash (Table 6).

## Mineral and Vitamin E analysis

A summary of the major minerals found in cottonseed from transgenic cotton line LL25 and the non-transgenic line Coker 312, is given in Table 9. No statistically significant differences were found between transgenic and non-transgenic lines for phosphorus, potassium, magnesium, iron and zinc content, regardless of spraying regime. However, a statistically significant difference was found for calcium content between the transgenic and non-transgenic lines. This may be due to the high variance found between sites (cv%=91.95; table 6); it is unlikely to be due to the significant treatment\*site interaction found (p<0.03) as no significant differences were found between sprayed transgenic cotton and the non-transgenic line (Table 9). Overall, this cannot be considered as having a significant impact on the nutritional value of the food as the values still fall within the standard values for calcium content in cottonseed.

Table 7: Proximate analysis in whole, linted cottonseed of cotton line LL25 and nontransgenic counterpart (n=45) compared to commercial cotton varieties (standard values)

Parameter	Coker 312	Cotton line LL25	Cotton line LL25 sprayed	Standard values	Coker 312/ Cotton line LL25 #	Coker 312/ Cotton line LL25 sprayed ##
Moisture %fw	$8.31 \pm 1.25$	$8.89 \pm 1.34$	$8.75 \pm 1.34$	7.0 - 11.0	Yes <sup>b</sup>	Yes
Fat %dm	$19.93 \pm 2.47$	$19.2 \pm 2.89$	$19.05 \pm 2.18$	12 - 32	Yes	Yes
Protein %dm	$23.96 \pm 2.64$	$24.95 \pm 3.87$	24.86 ±3.3	11.8 - 26.8	Yes	Yes
Ash %dm	$4.14 \pm 0.4$	$4.3 \pm 0.51$	$4.27 \pm 0.41$	3.34 - 4.9	Yes	Yes
Total Carbohydrates %dm <sup>a</sup>	54.98 ± 2.85	$51.55 \pm 5.46$	$51.82 \pm 4.14$	36.3 – 67.8	Yes	Yes
Crude Fibre	$28.46 \pm 2.48$	$28.27 \pm 4.25$	$28.45 \pm 3.75$	20.8 - 33.0	Yes	Yes
Acid detergent fibre	$37.00 \pm 3.03$	36.41 ± 5.40	$37.16 \pm 4.67$	33.9 – 49.6	Yes	Yes
Neutral detergent fibre	$43.5 \pm 2.64$	$42.98 \pm 5.63$	43.48 ± 3.95	39.32 – 63.4	Yes	Yes

Summary of the evaluation for non-transgenic (Coker 312) vs. transgenic (cotton line LL25) not Liberty.®- sprayed, from all sites.

Summary of the evaluation for non-transgenic (Coker 312) vs. transgenic (cotton line LL25) Liberty.® sprayed over all sites

Total carbohydrates calculated as 100% - (protein %dm + %dm +ash %dm)

<sup>&</sup>quot;yes" refers to two equivalent treatments

Table 8: Proximate analysis in lint of cotton line LL25 and non-transgenic counterpart (n=45) compared to commercial cotton varieties (standard values)

Parameter	Coker 312	Cotton line LL25	Cotton line LL25 sprayed	Coker 312/ Cotton line LL25 #	Coker 312/ Cotton line LL25 sprayed ##
Moisture %fw	$7.5 \pm 0.78$	$8.34 \pm 2.2$	$8.24 \pm 7.72$	No (-) <sup>b</sup>	Yes
Fat %dm	$1.34 \pm 0.83$	$1.33 \pm 0.89$	$1.38 \pm 0.97$	No (+)	No (-)
Protein %dm	$2.02 \pm 0.58$	$2.56 \pm 1.36$	$2.63 \pm 1.6$	No (-)	No (-)
Ash %dm	$2.82 \pm 1.51$	$3.1 \pm 1.91$	$2.95 \pm 1.6$	No (-)	No (-)
Total Carbohydrates %dm <sup>a</sup>	$93.82 \pm 2.72$	$93.02 \pm 3.81$	$93.09 \pm 3.72$	Yes	Yes
Crude Fibre	$86.5 \pm 6.09$	80.94 ± 11.36	$81.75 \pm 8.43$	Yes	Yes
Acid detergent fibre	94.71 ± 3.78	$80.97 \pm 8.37$	$91.58 \pm 6.31$	Yes	Yes
Neutral detergent fibre	$99.03 \pm 4.97$	$97.05 \pm 7.53$	97.64 ± 5.4	Yes	Yes

<sup>#</sup> Summary of the evaluation for non-transgenic (Coker 312) vs. transgenic (cotton line LL25) not Liberty.®- sprayed over all sites

<sup>##</sup> Summary of the evaluation for non-transgenic (Coker 312) vs. transgenic (cotton line LL25) Liberty® sprayed over all sites

Total carbohydrates calculated as 100% - (protein %dm + %dm +ash %dm)

<sup>&</sup>quot;yes" refers to two equivalent treatments. If the 95%-confidence interval of the difference exceeded 20% of the mean border of the respective reference treatment (non-transgenic, not Liberty® sprayed), a "no (+)" was marked. If the 95% confidence interval of the difference was below as well as beyond the bio-equivalence range, a "no (+-)" was set.

Table 9: Minerals and Vitamin E in whole, linted cottonseed of cotton line LL25 and non-transgenic counterpart (n=45) compared to commercial cotton varieties (standard values)

Parameter		On dry matter	· basis		Coker	Coker 312/
	Coker 312	Cotton line LL25	Cotton line LL25 sprayed	Standard values	312/ Cotton line LL25	Cotton line LL25 sprayed ##
Calcium %	$0.12 \pm 0.03$	$0.14 \pm 0.06$	$0.13 \pm 0.04$	0.11 - 0.21	No (-)	Yes
Phosphorus %	$0.65 \pm 0.12$	$0.65 \pm 0.12$	$0.67 \pm 0.1$	0.45 - 0.75	Yes	Yes
Potassium %	$1.12 \pm 0.08$	$1.14 \pm 0.08$	$1.15 \pm 0.09$	0.99 - 1.28	Yes	Yes
Magnesium %	$0.4 \pm 0.06$	$0.4 \pm 0.04$	$0.4 \pm 0.04$	0.31 - 0.46	Yes	Yes
Iron mg/kg	$66 \pm 34$	$67 \pm 34$	$63 \pm 26$	37.9 - 151	Yes	Yes
Zinc mg/kg	$31.0 \pm 4.5$	$32.1 \pm 5.8$	$32.4 \pm 6$	24.9 - 42	Yes	Yes
Vitamin E IU/kg	$161 \pm 48$	$165 \pm 42$	$160 \pm 38$	23.9 – 269.2 <sup>a</sup>	Yes	Yes

<sup>#</sup> Summary of the evaluation for non-transgenic (Coker 312) vs. transgenic (cotton line LL25) not Liberty ®- sprayed over all sites

#### Fatty Acid Analysis

The following fatty acids were analysed and compared in cotton line LL25 (sprayed and not sprayed) and the control line Coker 312: myristic acid (14:0), palmitic acid (16:0), palmitoleic acid (C16:1), stearic acid (18:0), oleic acid (C18:1), linoleic acid (18:2), linolenic acid (18:3), arachidic acid (20:0), behenic acid (C22:0) and lignoceric acid (C24:0). A summary of the fatty acid analyses is shown in Table 10.

No significant differences between the control, non-transgenic lines and the transgenic lines (regardless of spraying treatment) were found for any of the fatty acids measured. All values for palmitic acid, including the values for the non-transgenic control, were consistently slightly lower than the standard lower range value and conversely, arachidic acid values were consistently slightly higher than the standard higher range values. The analytical nutrient reports from two independent laboratories concurred that linoleic acid values for both non-transgenic and transgenic (sprayed and non-sprayed) were all significantly higher than the standard high range values. These differences though, do not have any bearing on the results because no differences were found between the transgenic lines and their non-transgenic counterpart

#### Amino acid analysis

Eighteen amino acids were analysed in cotton line LL25 and compared with the non-transgenic control, Coker 312. No significant differences were observed between the transgenic and non-transgenic lines, for any of the amino acids analysed (Table 11). There were significant site\*treatment interactions for all the amino acids except for methionine and cysteine (Table 6), however this was regardless of whether the cotton lines were transgenic or not.

<sup>##</sup> Summary of the evaluation for non-transgenic (Coker 312) vs. transgenic (cotton line LL25) Liberty® sprayed over all sites

range calculated from the alpha-tocopherol content in refined cottonseed oil (202.7 – 1004.5 IU/kg (136 – 674 mg/kg; f=0.671) FAO/WHO Food Standards, Codex Alimentarius, 2001) and an oil content in whole cottonseed (11.8 - 26.8%dm) by multiplication with f1=0.118 and f2=0.268.

Table 10: Total fatty acids in whole, linted cottonseed of cotton line LL25 and non-transgenic counterpart (n=45) compared to commercial cotton varieties (standard values)

	Coker	Coker					
Fatty Acid	Coker 312	Cotton line LL25	Cotton line LL25 sprayed	Standard values <sup>a</sup>	Standard values <sup>b</sup>	312/ Cotton line LL25	312/ Cotton line LL25 sprayed
Saturated							
C14:0 Myristic	$0.70 \pm 0.1$	$0.67 \pm 0.14$	$0.67 \pm 0.12$	0.89 - 1.2	0.4 - 2.5	Yes	Yes
C16:0 Palmitic	$23.64 \pm 1.6$	$23.34 \pm 1.69$	$23.33 \pm 1.63$	25.2 – 28.6	16.2 - 29	Yes	Yes
C18:0 Stearic	$2.4 \pm 0.2$	$2.42 \pm 0.18$	$2.43 \pm 0.2$	2.43 - 3.4	1.0 - 5.0	Yes	Yes
C20:0 Arachidic	$0.3 \pm 0.04$	$0.3 \pm 0.04$	$0.3 \pm 0.04$	0.21 – 0.29	0 – 1.0	Yes	Yes
C22:0 Behenic	$0.17 \pm 0.02$	$0.17 \pm 0.02$	$0.17 \pm 0.02$	0.1 - 0.27	0 - 0.6	Yes	Yes
C24:0 Lignoceric	$<0.1-0.15^{c}$	$<0.1-0.14^{c}$	$<0.1-0.14^{c}$	No data	0 - 0.1	Yes	Yes
Total Saturated <sup>d</sup>	27.21	26.9	26.9		25.9		
Mono- unsaturated							
C16:1 Palmitoleic	$0.56 \pm 0.05$	$0.55 \pm 0.05$	$0.55 \pm 0.05$	0.56 - 0.8	0 - 1.5	Yes	Yes
C18:1 Oleic	$14.78 \pm 1.4$	14.65 ± 1.7	14.63 ± 1.2	13.94 – 15.8	12.4 - 44	Yes	Yes
Total Mono- unsaturated	15.34	15.15	15.18		17.8	Yes	Yes
Polyunsatur							
ated							
C18:2 Linoleic	$55.92 \pm 3.05$	$56.44 \pm 3.07$	$56.46 \pm 2.97$	36.32 – 47.3	33 – 60.5	Yes	Yes
C18:3 Linolenic	$0.51 \pm 0.06$	$0.5 \pm 0.07$	$0.5 \pm 0.06$	0.08 - 0.3	0-2.1	Yes	Yes
Total Polyunsaturate d	56.43	56.94	56.96				
Grand Total	98.98	98.99	99.04		51.9	1125)	

<sup>#</sup> Summary of the evaluation for non-transgenic (Coker 312) vs. transgenic (cotton line LL25) not Liberty.®- sprayed over all sites

- Standard values for de-linted and linted cottonseed
- b Standard values for cottonseed oil
- c a calculation of the mean value for C24:0 is not possible as some values are not quantifiable; the range of means at a single site are presented
- d Total saturated fatty acid values calculate with C24:0 < 0.10%

<sup>##</sup> Summary of the evaluation for non-transgenic (Coker 312) vs. transgenic (cotton line LL25) Liberty<sup>®</sup> sprayed over all sites

Table 11: Total amino acids in whole, linted cottonseed of cotton line LL25 and non-transgenic counterpart (n=45) compared to commercial cotton varieties (standard values)

		g/kg Dry matt	er		Coker	Coker
AMINO ACID	Coker 312	Cotton line LL25	Cotton line LL25 sprayed	Standard values <sup>a</sup>	312/ Cotton line LL25	312/ Cotton line LL25 sprayed ##
Ala	$0.85 \pm 0.09$	$0.9 \pm 0.14$	$0.87 \pm 0.11$	0.83 - 1.51	Yes	Yes
Arg	$2.36 \pm 0.35$	$2.51 \pm 0.5$	$2.43 \pm 0.41$	2.51 - 4.4	Yes	Yes
Asp	$2.12 \pm 0.23$	$2.27 \pm 0.34$	$2.21 \pm 0.3$	2.02 - 3.55	Yes	Yes
Cys	$0.37 \pm 0.04$	$0.39 \pm 0.06$	$0.39 \pm 0.04$	0.41 - 0.86	Yes	Yes
Glu	$4.22 \pm 0.53$	$4.46 \pm 0.79$	$4.34 \pm 0.68$	4.72 - 8.16	Yes	Yes
Gly	$0.9 \pm 0.1$	$0.95 \pm 0.15$	$0.92 \pm 0.13$	0.87 - 0.13	Yes	Yes
His	$0.61 \pm 0.07$	$0.64 \pm 0.1$	$0.62 \pm 0.1$	0.60 - 1.03	Yes	Yes
Ile	$0.69 \pm 0.07$	$0.72 \pm 0.12$	$0.7 \pm 0.1$	0.69 - 1.17	Yes	Yes
Leu	$1.25 \pm 0.14$	$1.31 \pm 0.21$	$1.28 \pm 0.18$	1.27 - 0.18	Yes	Yes
Lys	$0.97 \pm 0.1$	$1.02 \pm 0.15$	$0.99 \pm 0.13$	0.99 - 1.65	Yes	Yes
Met	$0.35 \pm 0.03$	$0.36 \pm 0.05$	$0.36 \pm 0.03$	0.3 - 0.53	Yes	Yes
Phe	$1.11 \pm 0.15$	$1.18 \pm 0.22$	$1.15 \pm 0.18$	1.15 - 2.03	Yes	Yes
Pro	$0.8 \pm 0.09$	$0.84 \pm 0.14$	$0.82 \pm 0.12$	0.71 - 1.39	Yes	Yes
Ser	$0.95 \pm 0.11$	$1.00 \pm 0.15$	$0.97 \pm 0.13$	0.9 - 1.63	Yes	Yes
Thr	$0.73 \pm 0.07$	$0.77 \pm 0.11$	$0.75 \pm 0.1$	0.64 - 1.21	Yes	Yes
Trp	$0.32 \pm 0.04$	$0.34 \pm 0.06$	$0.34 \pm 0.05$	0.23 - 0.49	Yes	Yes
Tyr	$0.49 \pm 0.06$	$0.52 \pm 0.09$	$0.5 \pm 0.08$	0.64 - 1.17	Yes	Yes
Val	$0.96 \pm 0.11$	$1.02 \pm 0.18$	$0.99 \pm 0.15$	0.99 - 1.67	Yes	Yes

<sup>#</sup> Summary of the evaluation for non-transgenic (Coker 312) vs. transgenic (cotton line LL25) not Liberty. \*\*sprayed over all sites\*

#### **Cottonseed Products**

The composition of cottonseed products was determined from two trials, performed in 2000 and 2001 in typical cotton growing regions in south-eastern U.S. Cotton line LL25, and its non-transgenic counterpart Coker 312, was grown in triplicate at ten sites in total. The herbicide treatments were the same as those described above.

A review of the compositional data provided for cotton hulls, cottonseed meal and crude cottonseed oil, indicated there were no statistically significant differences between the transgenic and non-transgenic control products for any of the constituents measured. If discrepancies were observed, they were all within the standard range of values and therefore are not considered to affect the nutritional value of the food . A summary of the data obtained for refined, deodorised oil and tocopherols is presented in Table 12.

Processing of whole cottonseed did not significantly alter fatty acid levels in transgenic or non-transgenic plants. However, linolenic acid levels were halved, as a result of processing, in both the transgenic plants and non-transgenic plants (Table 10 and Table 12).

<sup>##</sup> Summary of the evaluation for non-transgenic (Coker 312) vs. transgenic (cotton line LL25) Liberty sprayed over all sites

There were no statistically significant differences in fatty acid levels in the refined oil extracted from transgenic (herbicide-treated and untreated) and non-transgenic control plants. Furthermore, all the values obtained fell within the standard range of values (Table 12).

The cottonseed oil refining process had a significant overall effect on alpha tocopherol levels, causing an 4–5 factor increase (using a conversion factor, f=0.671, Table 9 and Table 14). This was true for oil derived from both transgenic and non-transgenic plants. No statistically significant difference was found in tocopherol levels between transgenic cotton line L25 (sprayed and not-sprayed) and the non-transgenic control, Coker 312.

Table 12: Total fatty acids and tocopherols in refined, deodorised seed oil of cotton line 25 and its non-transgenic counterpart compared to commercial cotton varieties (standard values) (n=2)

Fatty Acid		Coker 312	Cotton line LL25	Cotton line LL25 sprayed	Standard values
Saturated	C14:0 Myristic	$0.66 \pm 0.05$	$0.66 \pm 0.02$	$0.68 \pm 0.01$	0.5 - 2.5
	C15:0 Pentadecanoic	$<0.1-0.12^a$	<0.1 <sup>b</sup>	<0.1 <sup>b</sup>	NF
	C16:0 Palmitic	$20.68 \pm 0.57$	$20.39 \pm 0.57$	$20.47 \pm 1.21$	16.2 – 29
	C18:0 Stearic	$2.35 \pm 0.74$	$2.29 \pm 0.72$	$2.22 \pm 0.7$	1.0 - 5.0
	C20:0 Arachidic	$0.22 \pm 0.07$	$0.21 \pm 0.06$	$0.21 \pm 0.08$	0 - 0.5
	C22:0 Behenic	$0.11 \pm 0.01$	<0.1 <sup>a</sup>	<0.1 <sup>a</sup>	0-0.6
	C24:0 Lignoceric	<0.1 <sup>b</sup>	<0.1 <sup>b</sup>	<0.1 <sup>b</sup>	NF
Total Saturated <sup>c</sup>		24.02	23.55	23.58	
Mono-unsaturated	C16:1 Palmitoleic	$0.62 \pm 0.03$	$0.63 \pm 0.04$	$0.64 \pm 0.05$	0 – 1.5
	C18:1 Oleic	$14.92 \pm 0.07$	$15.48 \pm 0.64$	$15.35 \pm 0.45$	12.4 - 44
	C20:1 Gadoleic	<0.1 - 0.12 <sup>b</sup>	$<0.1-0.10^{b}$	<0.1 <sup>b</sup>	NF
Total Mono- unsaturated		14.52	14.72	14.88	
Polyunsaturated	C18:2 Linoleic	59.19 ± 1.42	$59.03 \pm 2.04$	59.17 ± 2.59	33 – 60.5
	C18:3 Linolenic	$0.23 \pm 0.04$	$0.24 \pm 0.05$	$0.22 \pm 0$	0 – 2.1
	C22:5 Docosapentaenoic	$<0.1-0.16^{b}$	<0.1 – 0.15 <sup>b</sup>	<0.1 – 0.15 <sup>b</sup>	NF
Total		59.88	60.05	59.77	-
Polyunsaturated		00.16	22.12		
Grand Total		99.16	99.18	99.1	-
Tocopherols (ppm)		520 + 100	521 + 100	512 + 07	126 674
Alpha tocopherol		528 ± 100	521 ± 108	512 ± 87	136 – 674
Gamma tocopherol		$427 \pm 63$ $<1.0^{d}$	$425 \pm 15$ <1.0 <sup>a</sup>	$410 \pm 10$ $<1.0^{a}$	$138 \pm 746$
Delta tocopherol					0-2.1
Total tocopherols	For the mean is not nossib	955 ± 163	944 ± 122	922 ± 97	380 – 1200

<sup>&</sup>lt;sup>a</sup> the calculation for the mean is not possible for C15:0, C20:0, C20:1 and C22:5 as the values are only detectable in some samples

45

values were not obtained by calculation of the mean, since all results are below the limit of quantification

total saturated fatty acid values calculated with C15:0 < 0.10% and for the transgenic samples with C22:0 < 0.10%

d values were not obtained by calculation of the mean, since all results are below the limit of quantification

## 5.2 Key toxicants

Cotton contains two naturally occurring toxic compounds – gossypol and cyclopropenoid fatty acids. These compounds have been analysed in cottonseed from cotton line LL25 and compared with the non-transgenic parental line Coker 312 (Table 12).

#### Gossypol

Gossypol is a biologically active terpenoid aldehyde that is present in discrete glands in all plant tissues, including seed (Abou-Donia, 1976; Jones, 1991). Gossypol can cause a number of toxic effects on mammals including reduced appetite, body weight loss, and dyspnoea (difficult and laboured breathing) (Berardi and Goldblatt 1980), adverse effects on the protein nutritive value of food by rendering lysine metabolically unavailable (Yannai and Bensai, 1983) and damage to normal mitochondrial functioning (Cuellar and Ramirez, 1993; Randel *et al.*, 1992, Risco *et al.*, 1993).

The levels of gossypol and related terpenoids in cottonseed varies with variety and environmental conditions, which can include factors as diverse as soil and air temperature, disease infections, moisture stress and the presence of chemicals (Bell, 1991). Any presence of gossypol limits the use of cottonseed as a protein source for humans or in animal feed, except for ruminants where bacteria in the rumen are able to detoxify gossypol (Randel *et al.*, 1992; Poore and Rogers, 1998; Nikokyris *et al.*, 1991). Processing of cottonseed is therefore essential for it to have feed or food value.

Gossypol exists in two forms, free and bound. The free form is toxic, while the bound form is considered non-toxic since it is not released in the animal rumen. In whole unprocessed cottonseed almost all of the gossypol is in the free form. During processing, gossypol partitions into the meal and oil components. Although some of the gossypol in meal remains as the free form, much of it becomes bound to proteins and therefore detoxified. Gossypol in oil is eliminated during the refining process.

The amount of free and total gossypol in the transgenic and non-transgenic cotton lines (sprayed and not-sprayed) was found to be comparable across all the sites. The levels of free gossypol recorded were at the upper limits of the standard values and in some cases, exceeded these values. The level of free gossypol in the non-transgenic line for example, was significantly higher than that found in both the sprayed and not-sprayed transgenic cotton lines.

## Phytic acid and Cyclopropenoid fatty acids

Cyclopropenoid fatty acids are unique fatty acids that are naturally present in cotton, crude cottonseed oil and in the meal (because of the residual oil in the meal fractions). Refinement of cottonseed oil includes deodorisation and bleaching, which greatly reduces the cyclopropenoid fatty acid content of the oil due to extreme pH and temperature conditions.

The major types are sterculic acid (C-17), malvalic acid (C-18) and dihydrosterculic acid (C-19). Cyclopropenoid fatty acids are considered to be undesirable, anti-nutritional compounds of concern for food safety.

They have unfavourable biological effects including the inhibition of biodesaturation of stearic to oleic acid affecting phospholipid biosynthesis (Rolph *et al.*, 1990; Cao *et al.*, 1993, Gunstone *et al.*, 1994), and have been reported to induce termination of embryo development in sheep through inhibition of progesterone production in the *corpus luteum* (Tumbelaka *et al.*, 1994).

The cyclopropenoid fatty acids are destroyed either by hydrogenation or by heating the oil in the presence of free fatty acids for deodorisation purposes (Gunstone *et al.*, 1994).

Phytic acid (inositol hexaphosphoric acid, chelates with calcium, zinc, iron and magnesium in the digestive tract. The phytate-mineral complexes formed are generally insoluble at physiological pH, making the minerals biologically unavailable to monogastric animals and humans. Phytic acid is therefore regarded as an anti-nutrient in cottonseed and derived products (Amann, 1999).

No significant differences were found in the levels of the cyclopropenoid fatty acids, malvalic acid and sterculic acid, between cotton line LL25 and the parent line Coker 312 across all the sites. No significant differences were also found in phytic acid levels despite a highly significant site\*treatment interaction (p<0.00). Statistically significant differences in dihydrosterculic acid levels were found between the non-transgenic and unsprayed transgenic lines (Table 12), however the value for the transgenic line was lower than that for the control line and both values fell well within the standard values, therefore this difference does not raise any safety concerns.

Table 13: Anti-nutrients in whole, linted cottonseed of cotton line LL25 and non-transgenic counterpart (n=45) compared to commercial cotton varieties (standard values)

Parameter		On dry matte	r basis		Coker	Coker 312/
	Coker 312	Cotton line LL25	Cotton line LL25 sprayed	Standard values	312/ Cotton line LL25 #	Cotton line LL25 sprayed ##
Free gossypol %	$0.92 \pm 0.2$	$0.84 \pm 0.21$	$0.82 \pm 0.19$	0.47 - 0.68	Yes	Yes
Total gossypol %	$1.3 \pm 0.22$	$1.22 \pm 0.27$	$1.19 \pm 0.22$	0.71 - 1.46	Yes	Yes
Phytic acid %	$1.9 \pm 0.38$	$1.98 \pm 0.41$	$1.98 \pm 0.31$	2.57	Yes	Yes
Malvalic acid % rel.	$0.45 \pm 0.11$	$0.43 \pm 0.11$	$0.41 \pm 0.1$	0.17 - 1.5	Yes	Yes
Sterculic acid % rel.	$0.28 \pm 0.05$	$0.27 \pm 0.1$	$0.25 \pm 0.08$	0.13 - 0.92	Yes	Yes
Dihydrosterculic acid %rel.	$0.16 \pm 0.03$	$0.14 \pm 0.02$	$0.15 \pm 0.06$	0.11 – 0.34	No (+)	Yes

<sup>#</sup> Summary of the evaluation for non-transgenic (Coker 312) vs. transgenic (cotton line LL25) not Liberty. \*\*sprayed over all sites\*

The amount of total gossypol in refined cottonseed was reduced by a factor of at least 600, compared to the levels found in whole cottonseed (Table 13 and Table 14). The levels of the other anti-nutrients, malvalic, sterculic, dihydrosterculic acid, were also slightly lower in refined oil than in whole cottonseed.

<sup>##</sup> Summary of the evaluation for non-transgenic (Coker 312) vs. transgenic (cotton line LL25) Liberty sprayed over all sites

However, there were no significant differences in the anti-nutrient levels between transgenic and non-transgenic plants, other than a reduction in the amount of dihydrosterculic acid in the transgenic plants (sprayed and not sprayed, Table 14).

Table 14: Anti-nutrients in refined, deodorised cottonseed oil of cotton line LL25 and its non-transgenic counterpart (n=2)

Parameter	On	On dry matter basis					
	Coker 312			Standard values			
Total gossypol %	<0.002 <sup>a</sup>	<0.002 <sup>a</sup>	LL25 sprayed <0.002 <sup>a</sup>	0.01 – 0.09			
Malvalic acid % rel.	$0.40 \pm 0.06$	$0.41 \pm 0.02$	$0.4 \pm 0$	0.015 - 1.44			
Sterculic acid % rel.	$0.24 \pm 0.03$	$0.23 \pm 0.02$	$0.23 \pm .02$	0.005 - 0.58			
Dihydrosterculic acid %rel.	$0.21 \pm 0.12$	$0.17 \pm 0.05$	$0.17 \pm 0.07$	0.22 - 0.23			

values were not obtained by calculation of the mean, since all results are below the limit of quantification

#### 5.3 Conclusion

Detailed compositional analyses of key nutrients, anti-nutrients and toxicants were done on cottonseed and processed products, including refined oil, from cotton line LL25 (both sprayed and unsprayed) and compared to the parental control, Coker 312, as well as commercial cotton varieties. No meaningful differences were observed in the levels of key constituents, indicating that food from cotton line LL25 is compositionally equivalent to food from conventional cotton varieties.

## 6. NUTRITIONAL IMPACT

In assessing the safety and suitability of a GM food, a key factor is the need to establish that the food is nutritionally adequate and will support typical growth and wellbeing. In most cases, this can be achieved through an understanding of the genetic modification and its consequences, together with an extensive compositional analysis of the food.

To date, all approved GM plants with modified agronomic production traits (e.g. herbicide tolerance) have been shown to be compositionally equivalent to their conventional counterparts. Feeding studies with feeds derived from the approved GM plants have shown equivalent animal performance to that observed with the non-GM feed. Thus the evidence to date is that for GM varieties shown to be compositionally equivalent to conventional varieties, feeding studies with target livestock species will add little to a safety assessment and generally are not warranted.

For plants genetically modified with the intention of significantly changing their composition/nutrient bioavailability and thus their nutritional characteristics, however, suitable comparators may not be available for a nutritional assessment based solely on compositional analysis. In such cases feeding trials with one or more target species may be useful to demonstrate wholesomeness for the animal.

In the case of cotton line LL25, the extent of the compositional and other available data is considered adequate to establish the nutritional adequacy of the food. However, a feeding study in broiler chickens has been conducted on cottonseed meal from cotton line LL25 and is evaluated below as additional supporting information.

## 6.1 Broiler chicken feeding study

The growing broiler chicken is an appropriate test system to detect potential differences in nutrient quality of transgenic cotton. During the first 21 days of life, the growing broiler chicken is sensitive to nutritional intake and undergoes an approximate 15-fold increase in body weight, and 33-fold increase during the total course of the study (33 days).

The experiment was designed so that a total of 140 Ross#508 chickens (14 replicates, half male and half female) were given the same feed supplemented with 10% cottonseed meal from four different cotton plant sources: FiberMax™ (a current commercial non-transgenic variety), Coker 312 (non-transgenic isogenic control), as well as sprayed and unsprayed cotton line LL 25 (the transgenic line).

There were no statistically significant differences in total feed consumption, total weight gain, feed conversion to body weight rate (Table 15) and mean chilled carcass weight among the cottonseed meal types tested.

Table 15: Feed consumption and feed conversion for broiler chickens

	Total m	ean feed	consumpt	tion (g)				
Cotton plant	Wk 1	Wk 2	Wk 3	Wk 4	Wk 5	Total	Mean	Feed conversion <sup>2</sup>
source							weight	
							gain <sup>1</sup> (g)	
FiberMax™	101.5	282.8	552.6	666.5	356.5	1963.6	1114 ±	1.8
	± 5	± 15.8	± 75.9	± 49.6	± 27.6	± 144	45.3	
Coker 312	90.6	280	550.4	688	397.1	2006.1	1087.2 ±	1.9
	± 6.8	± 10.1	± 77.6	± 50.1	± 50	± 119	93.3	
LL25 – not	104.6	295.2	587	649.1	364.9	2000.7	1071.5±	1.9
sprayed	± 105	± 295	± 73.6	± 48.2	± 17.4	± 94	64.3	
LL25 -	99.8	281.7	533.8	644	360.4	1919.8	1097.7 ±	1.8
sprayed	± 4.7	± 12.1	± 47.9	± 33.4	± 24.3	± 79	50.4	

<sup>&</sup>lt;sup>1</sup> mean weight gain calculated as (live weight day 33-live weight day 0)

Statistical analyses indicated that the mean breast weight of chickens fed unsprayed cotton line LL25, was on average 8.9% lower than that of those fed the commercial variety FiberMax<sup>TM</sup>. The analyses also showed that the thigh-weight of birds fed the transgenic cotton was on average 7.3% lower than those fed either the commercial or isogenic, control varieties. However, there was no significant change in weight variables between chickens fed sprayed cotton line LL25 and those fed the other three diets. If unsprayed cotton line LL25 caused a consistent effect in breast and thigh muscle, similar effects would be expected from the treated transgenic crop, that is the presence of LL25 in the diet was not deemed the cause for the weight decrease. Furthermore, there were no significant differences observed between sprayed and unsprayed cotton line LL25, indicating that the herbicide treatment did not have any effect on thigh weight, also, according to the compositional analyses, herbicide treatment did not produce any changes in the composition of the food.

Overall, the results from this study indicate that cotton line LL25 (regardless of herbicide treatment) had no relative influence on survival, feed consumption, total weight gain or muscle production in ROSS broiler chickens.

<sup>&</sup>lt;sup>2</sup> Feed conversion calculated as (total feed consumption)/(total weight gain), based on average values per bird.

## 7. REFERENCES

ABARE (2005)  $\underline{\text{http://www.abare.gov.au/australiancommodities/commods/cotton.html}} \ . \ Accessed \ on \ 8 \ March \ 2005.$ 

Abou-donia, A.B. (1976) Physiological effects and metabolism of gossypol. Residue Rev. 61:126-160.

Altschul, S.F., Madden, T.L., Schaffer, A.A., Zhang, J., Zhang, Z., Miler, W. and Lipman, D.J. (1997) Gapped BLAST and PSI-BLAST: a new generation of protein database search programs. *Nucleic Acid Research* 25:3389-3402.

Amann, M.M. (1999) Identification of nutrients and antinutrients to analyse in coltton-derived foods for human and animal consumption. Environ, Arlington, Virginia, USA,

Bell, A.A. (1991) Physiology of secondary products. In: J.R.Mauney and JMCD Stewart. eds. *Cotton Physiology*. 1 ed, Chapter 38. The Cotton Foundation, Memphis, TN,

Beradi, L.C. and Goldblatt, L.A. (1980) Toxic Constituents of Plant Foodstuffs. In: Liener, I.I. eds. 2nd ed, Academic Press, New York, pp211-266.

Bradbury, J. (1986) Guide to plant pathogenic bacteria. The Cambridge News Ltd., Aberystwyth,

Cuellar, A. and Ramirez, J. (1993) Further studies on the mechanism of action of gossypol in mitochondrial membrane. *Ind J.Biochem* 225:1149-1155.

De Block, M., Botterman, J., Vandewiele, M., Dockx, J., Thoen, C., Gossele, V., Movva Rao, N., Thompson, C., Van Montagu, M. and Leemans, J. (1987) Engineering herbicide resistance in plants by expression of a detoxyfying enzyme. *EMBO* 6(9):2513-2518.

Depicker, A., Stachel, S., Dhaese, P., Zambryski, P. and Goodman, H.M. (1982) Nopaline synthase: transcript mapping and DNA sequence. *Journal of Molecular and Applied Genetics* 1:561-573.

Ensminger, A.H., Ensminger, M.E. and Konlande, J.E.a.R.J.R.K. (1994) *Foods and Nutrition Encyclopedia*. 2nd ed, Ann Harbour, MI, pp497-507.

FAO (1996) *Biotechnology and Food Safety*. A report of a Joint FAO/WHO consultation. FAO Food and Nutrition Paper 61, Food and Agriculture Organisation of the United Nations, Rome.

FAO/WHO Food Standards.Codex Alimentarius (2001) *Named Vegetable Oils. Codex Stan.210* 8. <a href="http://codexalimentarius.net/standard-list">http://codexalimentarius.net/standard-list</a>. Accessed on 5 December 2002.

FDA (1997) Statistical procedures for bio-equivalence studies using a stnadard two-treatment crossover design. Guidance for Industry FDA, Division of bio-eqivalence, Office of Generic Drugs, Rockville, MD, USA.

Franck, A.W. (1989) Food uses of cottonseed protein. *Development in Food Proteins*. Chapter 5. New York, pp31-80.

FSANZ (2004) *Guidelines for the safety assessment of genetically modified foods. FSANZ*. <a href="http://www.foodstandards.gov.au/">http://www.foodstandards.gov.au/</a> <a href="srcfiles/Guidelines">srcfiles/Guidelines</a> <a href="for-the\_Safety\_Assessment\_of\_GMFs\_Mar\_0">for-the\_Safety\_Assessment\_of\_GMFs\_Mar\_0</a> <a href="http://www.foodstandards.gov.au/">4 BD.pdf</a>. Accessed on 4 February 2005.

Fuchs, R.L. and Aswood, J.D. (1996) Allergenicity assessment of foods derived from genetically modified plants. *Food Tech.* 83-88.

Gielen, J., De Beuckeleer, M., Seurinick, J., Deboeck, F., De Greve, H., Lemmers, M., Van Montagu, M. and Schell, J. (1984) The complete nucleotide sequence of the TL-DNA of the *Agrobacterium tumefaciens* plasmid pTiAch5. *EMBO* 3:835-846.

Henikoff, S. and Henikoff, J.G. (1992) Amino acid substitution matrices from protein blocks. *Proc.Natl.Acad.Sci.* 89:10915-10919.

Hoerlein, G. (1994) Glufosinate (Phosphinothricin), a natural amino acid with unexpected herbicidal properties. Reviews of Environmental Contamination and Toxicology. Vol 138, 73-145. Springer-Verlag, New York, Inc.

IPCS (1999) *Toxicological evaluations: Glufosinate-ammonium (addendum). IPCS*. http://www.inchem.org/documents/jmpr/jmprmono/v99pr06.htm. Accessed on 6 August 2002.

Jones, L. and King, C. (1990) Cottonseed Oil. National Cottonseed Products Associations, Inc. and The Cotton Foundation, Memphis, TN,USA.

Jones, L. and King, C. (1993) Cottonseed Oil. National Cottonseed Products Associations, Inc. and The Cotton Foundation, Memphis, TN,USA.

Jones, L. (1991) Definition of gossypol and its prevalence in cottonseed products. In: Jones, L.A. and Mills, J.S. eds. *Cattle Research with Gossypol Containing Feeds*. National Cottonseed Products Association, Memphis, TN, USA, pp1-18.

Kumada, Y., Anzai, H., Takano, E., Murakami, T., Hara, O., Itoh, R., Imai, S., Satoh, A. and Nagaoka, K. (1988) The bialophos resistance gene (*bar*) plays a role in both self-defense and bialophos biosynthesis in *Streptomyces hygroscopicus*. *Journal of Antibiotics* 41:1838-1845.

Kutner, H.J. (1981) The family *Streptomycetaceae*. In: Starr, N.P.T.H.G.B.A.S.H.G. eds. *The Prokaryotes: ahandbook on habitats, isolation and identification of bacteria*. Chapter 156. pp2038-2090.

Merriman, T.N. (1996) An Acute Oral Toxicity Study in Mice with Phosphinothricin Acetyltransferase (PAT) Protein. DEKALB Study No. DGC-95-A18., DEKALB Genetics Corporation, 62 Maritime Drive, Mystic, CT 06355-1958.

Metcalfe, D.D., Astwood, J.D., Townsend, R., Smpson, H.A., Taylor, S.L. and Fuchs, R.L. (1996) Assessment of the allergencic potential of foods derived from genetically engineered crop plants. *Crit.Rev.food Sci.nut.* 36:S165-S186.

Murkami, T., Anzai, H., Imai, S., Sathah, A., Nagaoka, K. and Thompson, C.J. (1986) The bialophos biosynthetic genes of *Streptomyces hygroscopius*: Molecular cloning and characterisation of the gene cluster. *Molec. Gen. Genet.* 205:42-50.

NCPA (1999) Cottonseed Oil. National Cottonseed Products Association.

NCPA (1999) *Cottonseed and its products. CSIP* (10th). National Cottonseed Products Association,Inc. <u>www.cottonseed.com</u>. Accessed on 20 January 2005.

NCPA (2000)  $Cottonseed\ Oil.\ CSO\ Bulletin$  . National Cottonseed Products Association, Inc. <a href="https://www.cottonseed.com">www.cottonseed.com</a>. Accessed on 20 January 2005.

Nikokyris, P., Kandylis, K., Deligiannis, K. and Liamadis, D. (1991) *Effects of gossypol content of cottonseed cake in the blood constituents in growing-fattening lambs*. *J Dairy Science* 74, pp4305-4313.

Odell, J.T., Nagy, F. and Chua, N.-H. (1985) Identification of DNA sequences required for actuivity of the Cauliflower Mosaic Virus 35S promoter. *Nature* 313:810-812.

OECD (1999) Consensus Document On General Information Concerning the Genes and Their Enzymes that Confer Tolerance to Phosphinothricin Herbicide. Series on Harmonisation of Regulatory Oversight in Biotechnology 11, Organisation for Economic Cooperation and Development, Paris.

OECD (2002) *Phosphinothricin*. Series on harmonisation of Regulatory Oversight in Biotechnology 25. Module II, Paris, France.

Poore, M. and Rogers, G.M. (1998) *Potential for gossypol toxicity when feeding whole cottonseed. Department of Animal Science, North Carolina State University, USA*. <a href="http://www.cals.ncsu.edu/an-sci/extension/animal/nutr/mhp95-1.htm">http://www.cals.ncsu.edu/an-sci/extension/animal/nutr/mhp95-1.htm</a>. Accessed on 4 August 2004.

Randel, R.D., Chase, C.C.J. and Wyse, S.J. (1992) Effects of gossypol and cottonseed products on reproduction of mammals. *J. Animal Sci* 70:1628-1638.

Risco, C.E., Chenoweth, P.J., Larsen, R.E., Velez, J., Shaw, N., Tran, T. and Chase, C.C.J. (1993) The effect of gossypol in cottonseed meal on performance and on haematological and semen traits in postpubertal Brahman bulls. *Therinology* 40:629-642.

TemaNord. (1998) Safety Assessment of novel food Plants. Nordic Council of Ministers, Copenhagen,

Thompson, C.J., Movva Rao, N., Tizard, R., Crameri, R., Davies, J., Lauwereys, M. and Botterham, J. (1987) Characterisation of the herbicide resistance gene *bar* from *Streptomyces hygroscopius*. *EMBO* 6:2519-2523.

Wehrmann, A., Van Vliet, A., Opsomer, C., Botterman, J. and Schulz, A. (1996) The similarities of *bar* and *pat* gene products make them equally applicable for plant engineers. *Nature Biotechnology* 14:1274-1278.

WHO (1993) Health aspects of marker genes in genetically modified plants. Report of a WHO workshop, Geneva, 1-32.

WHO (2000) *Safety aspects of genetically modified foods of plant origin*. Report of a Joint FAO/WHO Expert Consultation World Health Organisation, Geneva.

Wild, A. and Wendler, C. (1990) Effect of glufosinate (phosphinothricin) on amino acid content, photorespiration and photosynthesis. *Pesticide Science* 30:422-424.

Yannai, S. and Bensai, D. (1983) Gossypol in cottonseed products: toxicology and inactivation. *Arch.Toxicol.Suppl.* 6:167-174.

Zambryski, P. (1992) Chronicles from the *Agrobacterium*-plant cell DNA transfer story. *Ann.Rev.Plant Mol.Biol.* 43:465-490.

# **ATTACHMENT 3**

# **SUMMARY OF PUBLIC SUBMISSIONS**

## **First Round submissions**

Submitter	Position	Comments
Australian Food and Grocery Council	Supports Option 2	Supports approval of cotton line LL25 contingent on them being found to be safe by FSANZ.
2. Food Technology Association of Victoria	Supports Option 2	No further comments.
3. New Zealand Food Safety Authority	-	Will comment once the Draft Assessment Report is available.
4. Robert Stirling (Private)	-	General objection to GM food
5. Food Services Environmental Health Unit	-	Query regarding whether food from cotton line LL25 would have no altered characteristics, which would require additional labelling under the standard.

# **Second Round submissions**

Submitter	Position	Comments
Department of Health, Western     Australia (P. Van Buynder)	Supports Option 2	No further comments
2. Australian Food and Grocery Council (D. Roberts)	Supports Option 2	No further comments
3. Queensland Health, Public Health Services Branch (G. Bielby)	-	Concern regarding monitoring resources for jurisdictions. The comments regarding the impact of approving cotton line LL25 on monitoring resources (p.12) have been modified accordingly in the Final Assessment Report.
4. GE Free Northland (J. Hawkins)	Supports Option 1	General objection to GM crops with safety concerns regarding lack of long-term studies and recombination with gut microflora.
5. Auckland GE Free Coalition (J. Carapiet)	Supports Option 1	General objection to GM crops with concerns regarding labelling and financial savings.
6. Food Safety Unit, Department of Human Services (V. di Paola	Supports Option 2	No further comments
7. C. Druce	Supports Option 1	Concern regarding survival of DNA in GM cotton food products, following processing (see "Issues arising from public submissions", section 5.3)
8. New Zealand Food Safety Authority (C. Inkster)	Supports Option 2	Satisfied with the report but required further clarification concerning characterisation of the genes in the plant (see Conclusion for section 3.3 of the Safety Assessment report)
9. C. Velnaar	Supports Option 1	General objection to GM foods
10. C. Storrie	Supports Option 1	General objection to GM foods